CENTRAL JERSEY COLLEGE PREP CHARTER SCHOOL

COMPREHENSIVE ANNUAL FINANCIAL REPORT

FISCAL YEAR ENDED JUNE 30, 2016

CENTRAL JERSEY COLLEGE PREP CHARTER SCHOOL

Central Jersey College Prep Charter School Board of Trustees Somerset, New Jersey

Comprehensive Annual Financial Report For The Fiscal Year Ended June 30, 2016 **COMPREHENSIVE ANNUAL**

FINANCIAL REPORT

OF THE

CENTRAL JERSEY COLLEGE PREP CHARTER SCHOOL

SOMERSET, NEW JERSEY

FOR THE FISCAL YEAR ENDED JUNE 30, 2016

Prepared by

Central Jersey College Prep Charter School Finance Department

And

Barre & Company, CPAs

STATE BOARD OF EDUCATION

MARK W. BIEDRON President	Hunterdon
JOSEPH FISICARO Vice President	Burlington
ARCELIO APONTE	Middlesex
RONALD K. BUTCHER	Gloucester
JACK FORNARO	Warren
EDITHE FULTON	Ocean
ERNEST P. LEPORE	Hudson
ANDREW J. MULVIHILL	Sussex
J. PETER SIMON	Morris
DOROTHY S. STRICKLAND	Essex

David C. Hespe, Acting Commissioner of Education Secretary, State Board of Education

CENTRAL JERSEY COLLEGE PREP CHARTER SCHOOL TABLE OF CONTENTS


INTROL	DUCTORY SECTION	1
Orgar Roste	of Transmittal nizational Chart r of Officials ultants and Advisors	6 7
FINANC	IAL SECTION	9
Indep	endent Auditor's Report	10
REQUIF	RED SUPPLEMENTARY INFORMATION – PART I	13
Mana	gement's Discussion and Analysis	14
BASIC	FINANCIAL STATEMENTS	20
SECTIO	N A – CHARTER SCHOOL-WIDE FINANCIAL STATEMENTS	21
A-1 A-2	Statement of Net Position Statement of Activities	
SECTIO	N B – FUND FINANCIAL STATEMENTS	24
GOVER	NMENTAL FUNDS	25
B-1 B-2 B-3	Balance Sheet Statement of Revenues, Expenditures and Changes in Fund Balance Reconciliation of the Statement of Revenues, Expenditures and Changes in Fund Balances of Governmental Funds to the Statement of	
	Activities	28
PROPR	IETARY FUNDS	29
B-4 B-5 B-6	Statement of Fund Net Position Statement of Revenues, Expenses, and Changes in Net Position Statement of Cash Flows	
FIDUCI	ARY FUNDS	33
B-7 B-8	Statement of Fiduciary Net Position Statement of Changes in Fiduciary Net Position	
NOTES	TO THE FINANCIAL STATEMENTS	36
REQUIF	RED SUPPLEMENTARY INFORMATION – PART II	67

CENTRAL JERSEY COLLEGE PREP CHARTER SCHOOL TABLE OF CONTENTS

SECTIO	N C – BUDGETARY COMPARISON SCHEDULES	68
C-1 C-2	Budgetary Comparison Schedule – General Fund Budgetary Comparison Schedule – Special Revenue Fund	
NOTES	TO THE REQUIRED SUPPLEMENTARY INFORMATION	. 72
C-3	Budgetary Comparison Schedule – Budget-to-GAAP Reconciliation	73
REQUIF	RED SUPPLEMENTARY INFORMATION – PART III	. 74
	ULE L - SCHEDULES RELATED TO ACCOUNTING AND REPORTING OR PENSIONS (GASB 68)	, 75
L-1	Schedules of the District's Proportionate Share of the Net Pension Liability - PERS	76
L-2	Schedules of District Contributions - PERS	77
L-3	Schedules of the District's Proportionate Share of the Net Pension Liability - TPAF	78
NOTES	TO REQUIRED SUPPLEMENTARY INFORMATION III	. 79
OTHER	SUPPLEMENTARY INFORMATION	. 82
SECTIO	N E – SPECIAL REVENUE FUND	. 83
E-1	Combining Schedule of Revenues and Expenditures – Budgetary Basis	84
SECTIO	N G – PROPRIETARY FUNDS	. 85
SECTIO	N H – FIDUCIARY FUND	. 86
H-1 H-2 H-3 H-4	Combining Statement of Fiduciary Net Assets Statement of Changes in Fiduciary Net Assets Student Activity Fund – Schedule of Receipts and Disbursements Payroll Agency Fund – Schedule of Receipts and Disbursements	88 89
STATIS	TICAL SECTION (UNAUDITED)	. 91
INTROL	DUCTION TO THE STATISTICAL SECTION	. 92
FINANC	IAL TRENDS	. 93
J-1 J-2 J-3 J-4 J-5	Net Assets/Position by Component Changes in Net Assets/Position Fund Balances-Governmental Funds Changes in Fund Balances, Governmental Funds General Fund Other Local Revenue by Source (NJ)	95 96 97

CENTRAL JERSEY COLLEGE PREP CHARTER SCHOOL TABLE OF CONTENTS

OPERA 1	TING INFORMATION	99
J-16	Full-time Equivalent Charter School Employees by Function/Program	100
J-17	Operating Statistics	101
J-18	School Building Information	102
J-20	Insurance Schedule (NJ)	103
J-21	Charter School Performance Framework, Financial Performance, Fiscal	
	Ratios	104
SINGLE	AUDIT SECTION	105
K-1	Report on Internal Control over Financial Reporting and On Compliance and Other Matters Based On an Audit of Financial Statements Performed In Accordance With Government Auditing	
	Standards	106
K-2	Report on Compliance with Requirements That Could Have a Direct and Material Effect on Each Major Program and On Internal Control	
	over Compliance In Accordance With New Jersey OMB Circular 04-04	
K-3	Schedule of Expenditures of Federal Awards – Schedule A	
K-4	Schedule of Awards of State Financial Assistance – Schedule B	112
K-5	Notes to the Schedules of Expenditures of Awards and Financial	
	Assistance	
K-6	Schedule of Findings and Questioned Costs	116
K-7	Summary Schedule of Prior Year Audit Findings And Questioned Costs	
	as Prepared by Management	118



CENTRAL JERSEY COLLEGE PREP CHARTER SCHOOL 17 SCHOOL HOUSE ROAD SOMERSET, NEW JERSEY 08873 732-302-9991

November 18, 2016

Honorable President and Members of the Board of Trustees Central Jersey College Prep Charter School County of Somerset Somerset, New Jersey

Dear Board Members:

The Comprehensive Annual Financial Report (CAFR) of Central Jersey College Prep Charter School (Charter School) for the fiscal year ended June 30, 2016 is hereby submitted. Responsibility for both the accuracy of the data and completeness and fairness of the presentation, including all disclosures, rests with the management of the Board of Trustees (Board). To the best of our knowledge and belief, the data presented in this report is accurate in all material respects and is reported in a manner designed to present fairly the basic financial statements and results of operations of the various funds of the Charter School. All disclosures necessary to enable the reader to gain an understanding of the Charter School's financial activities have been included.

The Comprehensive Annual Financial Report is presented in four sections as follows:

- The Introductory Section contains a Table of Contents, Letter of Transmittal, List of Principal Officials, and an Organizational Chart of the Charter School;
- The Financial Section begins with the Independent Auditors' Report and includes the Management's Discussion and Analysis, the Basic Financial Statements and Notes providing an overview of the Charter School's financial position and operating results, and other schedules providing detailed budgetary information;
- The Statistical Section includes selected economic and demographic information, financial trends, and the fiscal capacity of the Charter School, generally presented on a multi-year basis;
- The Single Audit Section The Charter School is required to undergo an annual single audit in conformity with the provisions of the Single Audit Act Amendments of 1996, and in accordance with auditing standards generally accepted in the United States of America; the standards applicable to financial audits contained in *Government Auditing Standards*, issued by the Comptroller General of the United States; the audit requirements of Title 2 U.S. Code of Federal Regulations Part 200, *Uniform Administrative Requirements, Cost Principles, and Audit Requirements for Federal Awards* ("Uniform Guidance") and New Jersey OMB's Circular 15-08, *Single*

Audit Policy for Recipients of Federal Grants, State Grants and State Aid. Information related to this single audit, including the independent auditor's report on the internal control and compliance with applicable laws, regulations, contracts and grants, along with findings and questioned costs, are included in the single audit section of this report.

Charter School Organization

An elected five-member Board of Education (the "Board") serves as the policy maker for the Charter School. The Board adopts an annual budget and directly approves all expenditures which serve as the basis for control over and authorization for all expenditures of Charter School tax money.

The Chief Education Officer is the chief executive officer of the Charter School, responsible to the Board for total educational and support operations. The Financial Coordinator is the chief financial officer of the Charter School, responsible to the Board for maintaining all financial records, issuing warrants in payment of liabilities incurred by the Charter School, acting as custodian of all Charter School funds, and investing idle funds as permitted by New Jersey law.

1. <u>**REPORTING ENTITY AND ITS SERVICES**</u>: Central Jersey College Prep Charter School is an independent reporting entity within the criteria adopted by the Government Auditing Standards Board (GASB) as established by Statement No. 14. All funds and account groups of the Charter School are included in this report. Central Jersey College Prep Charter School Board of Trustees constitutes the Charter School's reporting entity.

Central Jersey College Prep Charter School provides a full range of services appropriate to Grades Kindergarten thru 1 and Grades 6 thru 12. These services include regular, as well as special education and basic skills instruction. The Charter School completed the 2015-2016 school year with an enrollment of 420 students. The following details the student enrollment of the Charter School.

Average Daily Enrollment (ADE)

Fiscal Year	Actual Student _Enrollment_	Percent Change - ADE
2015-2016	420	26.34%
2014-2015	302	2.27%
2013-2014	309	-2.32%
2012-2013	309	0.00%
2011-2012	276	10.68%

2. <u>MISSION AND GOALS</u>: The mission of the Central Jersey College Prep Charter School is to provide academic and social challenges and opportunities to students, instilling the skills and knowledge that they will need to succeed in their lives. The school aims to forge a powerful partnership out of the student-teacher-parent triad. This partnership will provide and empower our youth with the support necessary to reach their highest potential – intellectually, socially, emotionally and physically – building on their inherent promise to aid in their preparation for college and career. The school's overall academic goals are to prepare its students for the general challenges they will face in life after high school; to provide the specific skills and tools they will require to be successful in college and beyond; to turn them into lifelong learners and independent thinkers who appreciate diversity, teamwork and mutual respect; and to nurture in the school's mission to prepare all students for the challenges that await them after high school and to nurture the character traits that are necessary to be successful in college and beyond.

3. <u>INTERNAL ACCOUNTING CONTROLS</u>: Management of the Charter School is responsible for establishing and maintaining an internal control designed to ensure that the assets of the Charter School are protected from loss, theft or misuse and to ensure that adequate accounting data are compiled to allow for the preparation of financial statements in conformity with generally accepted accounting principles (GAAP). Internal control is designed to provide reasonable, but not absolute, assurance that these objectives are met. The concept of reasonable assurance recognizes that:

- (1) the cost of a control should not exceed the benefits likely to be derived;
- (2) the valuation of costs and benefits requires estimates and judgments by management.

As a recipient of federal and state financial assistance, the Board of Trustees also is responsible for ensuring that an adequate internal control structure is in place to ensure compliance with applicable laws and regulations related to those programs. This internal control structure is also subject to periodic evaluation by the Charter School's management.

As part of the Charter School's single audit described earlier, tests are made to determine the adequacy of the internal control structure, including that portion related to federal and state financial assistance programs, as well as to determine that the Charter School has complied with applicable laws and regulations.

4. <u>BUDGETARY CONTROLS</u>: In addition to internal accounting controls, the Charter School maintains budgetary controls. The objective of these budgetary controls is to ensure compliance with legal provisions embodied in the annual appropriated budget approved by the voters of the municipality. Annual appropriated budgets are adopted for the general fund and the special revenue fund. The final budget amount, as amended for the fiscal year, is reflected in the financial section.

An encumbrance accounting system is used to record outstanding purchase commitments on a line item basis. Open encumbrances at year-end are either cancelled or are included as re-appropriations of fund balance in the subsequent year. Those amounts to be re-appropriated are reported as reservations of fund balance at June 30, 2016.

5. **CASH MANAGEMENT:** The investment policy of the Charter School is guided in large part by state statute as detailed in "Notes to Basic Financial Statement" Note 2. The Charter School had adopted a cash management plan which requires it to deposit funds in public depositories protected from loss under the provisions of the Governmental Unit Deposit Protection Act ("GUDPA"). GUDPA was enacted in 1970 to protect Government Units from a loss of funds on deposit with a failed banking institution in New Jersey. The law requires governmental units to deposit public funds only in public depositories located in New Jersey, where the funds are secured in accordance with the Act.

RISK MANAGEMENT: The Board carries various forms of insurance, including but not 6. limited to general liability, directors and officers insurance and workmen's compensation.

7. **OTHER INFORMATION:**

Independent Audit - State statutes require an annual audit by independent certified public accountants or registered municipal accountants. The accounting firm of Barre & Company, Certified Public Accountants, was selected by the Board of Trustees. In addition to meeting the requirements set forth in State statutes, the audit also was designed to meet the requirements of the Single Audit Act of 1984 and the Single Audit Act Amendment of 1996, and the standards applicable to financial audits contained in Government Auditing Standards, issued by the Comptroller General of the United States; the audit requirements of Title 2 U.S. Code of Federal Regulations Part 200, Uniform Administrative Reguirements, Cost Principles, and Audit Requirements for Federal Awards ("Uniform Guidance") and New Jersey OMB's Circular 15-08, Single Audit Policy for Recipients of Federal Grants, State Grants and State Aid. The auditors' report on the basic financial statements and specific required supplemental information is included in the financial section of this report. The auditors' reports, related specifically to the single audit, are included in the single audit section of this report.

ACKNOWLEDGMENTS: We would like to express our appreciation to the members of 8. Central Jersey College Prep Charter School Board of Trustees for their concerns in providing fiscal accountability to the citizens and taxpayers of the participating school district and thereby contributing their full support to the development and maintenance of our financial operation. The preparation of this report could not have been accomplished without the efficient and dedicated services of our business office staff.

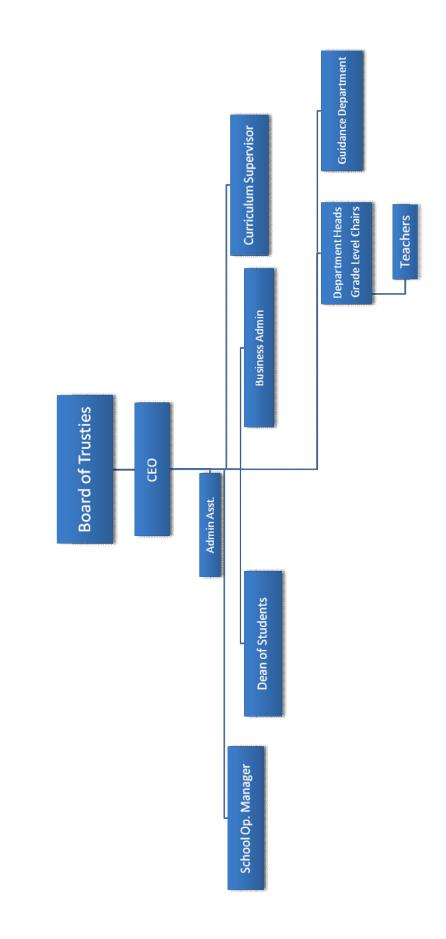
Respectfully submitted,

Tarkan Topcuoglu

Chief Educ

tilla Sabahoglu **Business Administrator**

CENTRAL JERSEY COLLEGE PREP CHARTER SCHOOL ORGANIZATIONAL CHART



CENTRAL JERSEY COLLEGE PREP CHARTER SCHOOL SOMERSET, NEW JERSEY

ROSTER OF OFFICIALS JUNE 30, 2016

MEMBERS OF THE BOARD OF TRUSTEES

Ferhan Tunagur, PhD.

Ferit Ucar, PhD.

Christopher Lessard

Ibrahim Bakir

Jackie Lewis

OTHER OFFICIALS

Tarkan Topcuoglu

Atilla Sabahoglu

POSITION

President

Vice President

Treasurer

Trustee

Trustee

Chief Education Officer

Business Administrator

CENTRAL JERSEY COLLEGE PREP CHARTER SCHOOL SOMERSET, NEW JERSEY

CONSULTANTS AND ADVISORS

Audit Firm

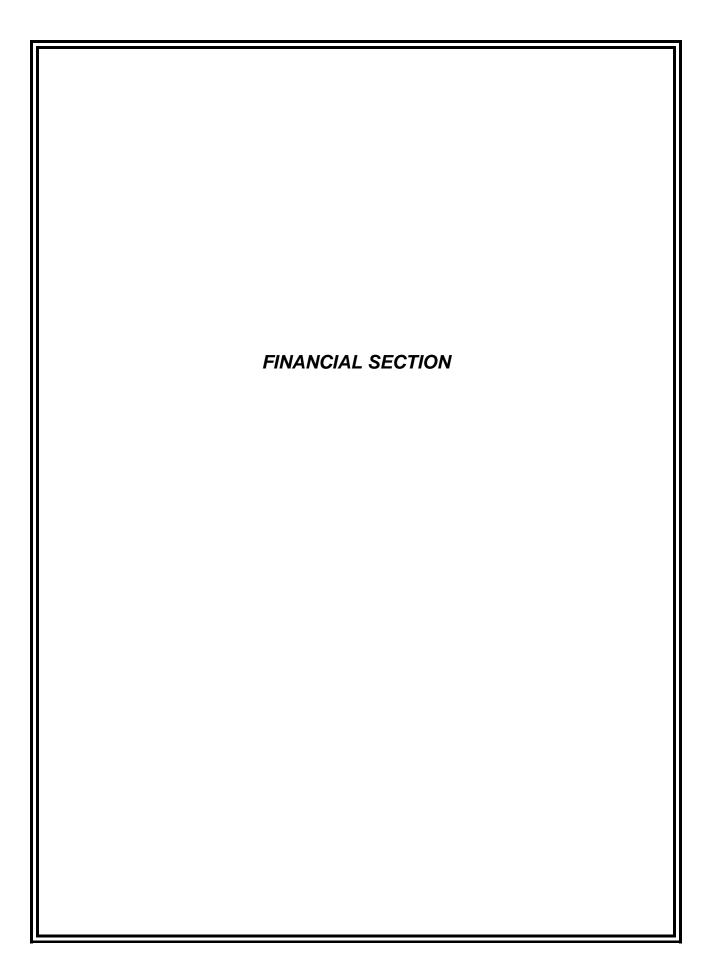
Barre & Company Certified Public Accountants 2204 Morris Avenue, Suite 206 Union, NJ 07083

Attorneys

Brenda Liss Riker Danzig Headquarters Plaza One Speedwell Avenue Morristown, NJ 07962-1981

Official Depository

Chase Bank 460 Elizabeth Avenue Somerset, NJ 08873



BARRE & COMPANY CERTIFIED PUBLIC ACCOUNTANTS & CONSULTANTS

2204 Morris Avenue, Suite 206 Union, New Jersey 07083 (908) 686-3484 FAX – (908) 686-6055

Independent Auditor's Report

Honorable President Members of the Board of Trustees Central Jersey College Prep Charter School County of Somerset Somerset, New Jersey

Report on the Financial Statements

We have audited the accompanying financial statements of the governmental activities, the business-type activities, each major fund, and the aggregate remaining fund information of the Central Jersey College Prep Charter School (Charter School), in the County of Somerset, State of New Jersey, as of and for the fiscal year ended June 30, 2016, and the related notes to the financial statements, which collectively comprise the Charter School's basic financial statements as listed in the table of contents.

Management's Responsibility for the Financial Statements

The Charter School's management is responsible for the preparation and fair presentation of these financial statements in accordance with accounting principles generally accepted in the United States of America; this includes the design, implementation, and maintenance of internal control relevant to the preparation and fair presentation of financial statements that are free from material misstatement, whether due to fraud or error.

Auditor's Responsibility

Our responsibility is to express opinions on these financial statements based on our audit. We conducted our audit in accordance with auditing standards generally accepted in the United States of America and the standards applicable to financial audit contained in *Government Auditing Standards*, issued by the Comptroller General of the United States; and audit requirements as prescribed by the Office of Finance, Department of Education, State of New Jersey. Those standards require that we plan and perform the audit to obtain reasonable assurance about whether the financial statements are free from material misstatement.

An audit involves performing procedures to obtain audit evidence about the amounts and disclosures in the financial statements. The procedures selected depend on the auditor's judgment, including the assessment of the risks of material misstatement of the financial statements, whether due to fraud or error. In making those risk assessments, the auditor considers internal control relevant to the entity's preparation and fair presentation of the financial statements in order to design audit procedures that are appropriate in the circumstances, but not for the purpose of expressing an opinion on the effectiveness of the

entity's internal control. Accordingly, we express no such opinion. An audit also includes evaluating the appropriateness of accounting policies used and the reasonableness of significant accounting estimates made by management, as well as evaluating the overall presentation of the financial statements.

We believe that the audit evidence we have obtained is sufficient and appropriate to provide a basis for our audit opinions.

Opinions

In our opinion, the financial statements referred to above present fairly, in all material respects, the respective financial position of the governmental activities, the business-type activities, each major fund, and the aggregate remaining fund information of the Central Jersey College Prep Charter School, in the County of Somerset, State of New Jersey, as of June 30, 2016, and the respective changes in the financial position and, where applicable, cash flows thereof for the year then ended in accordance with accounting principles generally accepted in the United States of America.

Other Matters

Required Supplementary Information

Accounting principles generally accepted in the United States of America require that the Management's Discussion and Analysis and Budgetary Comparison Information starting on pages 14 and 68, respectively, be presented to supplement the basic financial statements. Such information, although not a part of the basic financial statements, is required by the Governmental Accounting Standards Board who considers it to be an essential part of financial reporting for placing the basic financial statements in an appropriate operational, economic, or historical context. We have applied certain limited procedures to the required supplementary information in accordance with auditing standards generally accepted in the United States of America, which consisted of inquiries of management about the methods of preparing the information for consistency with management's response to our inquiries, the basic financial statements, and other knowledge we obtained during our audit of the basic financial statements. We do not express an opinion or provide any assurance on the information because the limited procedures do not provide us with sufficient evidence to express an opinion or provide any assurance.

Supplementary and Other Information

Our audit was conducted for the purpose of forming opinions on the financial statements that collectively comprise the Charter School's basic financial statements. The accompanying supplementary information such as the combining and individual non-major fund financial statements and the schedules of expenditures of federal and state awards, as required by Title 2 U.S. Code of Federal Regulations Part 200, *Uniform Administrative Requirements, Cost Principles, and Audit Requirements for Federal Awards;* and New Jersey's OMB Circular 15-08, *Single Audit Policy for Recipients of Federal Grants, State Grants and State Aid,*" and the other information, such as the introductory and statistical sections are presented for purposes of additional analysis and are not a required part of the basic financial statements.

The combining and individual non-major fund financial statements and schedules of expenditures of federal awards and state financial assistance are the responsibility of management and were derived from and relate directly to the underlying accounting and other records use to prepare the basic financial statements. Such information has been subjected to the auditing procedures applied in the audit of the basic financial statements and certain

additional procedures, including comparing and reconciling such information directly to the underlying accounting and other records used to prepare the basic financial statements or to the basic financial statements themselves, and other additional procedures in accordance with auditing standards generally accepted in the United States of America. In our opinion, the combining and individual nonmajor fund financial statements and schedules of expenditures of federal awards and state financial assistance are fairly stated, in all material respects, in relation to the basic financial statements as a whole.

The introductory and statistical sections have not been subjected to the auditing procedures applied in the audit of the basic financial statements, and accordingly, we do not express an opinion or provide any assurance on it.

Other Reporting Required by Government Auditing Standards and the Division of Finance, Department of Education, State of New Jersey

In accordance with *Government Auditing Standards*, we have also issued our report dated November 18, 2016 on our consideration of the Central Jersey College Prep Charter School's internal control over financial reporting and our tests of its compliance with certain provisions of laws, regulations, contracts, and grant agreements and other matters. The purpose of that report is to describe the scope of our testing of internal control over financial reporting and compliance and the results of that testing, and not to provide an opinion on internal control over financial reporting or on compliance. That report is an integral part of an audit performed in accordance with *Government Auditing Standards* and the *Division of Finance, Department of Education, State of New Jersey,* in considering the Charter School's internal control over financial reporting and compliance.

BARRE & COMPANY Certified Public Accountants Public School Accountants

Richard M. Barre Public School Accountant PSA Number CS-01181 Barre & Company, CPA's

November 18, 2016

REQUIRED SUPPLEMENTARY INFORMATION – PART I

MANAGEMENT'S DISCUSSION AND ANALYSIS FOR THE FISCAL YEAR ENDED JUNE 30, 2016 UNAUDITED

The discussion and analysis of Central Jersey College Prep Charter School's financial performance provides an overall review of the Charter School's financial activities for the fiscal year ended June 30, 2016. The intent of this discussion and analysis is to look at the Charter School's financial performance as a whole; readers should also review the basic financial statements and notes to enhance their understanding of the Charter School's financial performance. Certain comparative information between the current year (2015-2016) and the prior year (2014-2015) is required to be presented in the MD&A.

Financial Highlights

Key financial highlights for 2016 are as follows:

- General revenues accounted for \$6,165,803 in revenue or 95% of all revenues. Program specific revenues in the form of charges for services and operating grants and contributions accounted for \$309,281 or 5% of total revenues of \$6,475,084.
- The Charter School had \$6,897,535 in expenses; only \$309,281 of these expenses were offset by program specific charges for services, grants or contributions. General revenues of \$6,165,803 were not adequate to provide for these programs.
- Among governmental funds, the General Fund had \$5,921,366 in revenues and \$6,073,160 in expenditures. The General Fund's fund balance decreased \$151,794 over 2015. This decrease was anticipated by the Board of Trustees.

Using this Comprehensive Annual Financial Report (CAFR)

This annual report consists of a series of financial statements and notes to those statements. These statements are organized so the reader can understand Central Jersey College Prep Charter School as a financial whole, an entire operating entity. The statements then proceed to provide an increasingly detailed look at specific financial activities.

The Statement of Net Position and Statement of Activities provide information about the activities of the whole Charter School, presenting both an aggregate view of the Charter School's finances and a longer-term view of those finances. Fund financial statements provide the next level of detail. For governmental funds, these statements tell how services were financed in the short-term as well as what remains for future spending. The fund financial statements also look at the Charter School's most significant funds with all other non-major funds presented in total in one column. In the case of Central Jersey College Prep Charter School, the General Fund is by far the most significant fund.

MANAGEMENT'S DISCUSSION AND ANALYSIS FOR THE FISCAL YEAR ENDED JUNE 30, 2016 UNAUDITED (CONTINUED)

Reporting the Charter School as a Whole

Statement of Net Position and the Statement of Activities

While this document contains the large number of funds used by the Charter School to provide programs and activities, the view of the Charter School as a whole looks at all financial transactions and ask the question, "How did we do financially during 2016?" The *Statement of Net Position* and the *Statement of Activities* answer this question. These statements include all assets and liabilities using the accrual basis of accounting similar to the accounting used by most private-sector businesses. This basis of accounting takes into account all of the current year's revenues and expenses regardless of when cash is received or paid.

These two statements report the Charter School's net position and changes in that position. This change in net position is important because it tells the reader that, for the Charter School as a whole, the financial position of the Charter School have improved or diminished. The causes of this change may be the result of many factors, some financial and some not. Non-financial factors include current laws in New Jersey restricting revenue growth, facility condition, required educational programs and other factors.

In the *Statement of Net Position* and the *Statement of Activities*, the Charter School is divided into two distinct kinds of activities:

- Governmental activities All of the Charter School's programs and services are reported here including instruction, administration, support services, and capital outlay.
- Business-Type Activity These services are provided on a charge for goods or services basis to recover all the expenses of the goods or services provided. The Food Service and School Store enterprise funds are reported as business activities.

Reporting the Charter School's Most Significant Funds

Fund Financial Statements

Fund financial reports provide detailed information about the Charter School's funds. The Charter School uses many funds to account for a multitude of financial transactions. The Charter School's governmental funds are the General Fund and Special Revenue Fund.

MANAGEMENT'S DISCUSSION AND ANALYSIS FOR THE FISCAL YEAR ENDED JUNE 30, 2016 UNAUDITED (CONTINUED)

Governmental Funds

The Charter School's activities are reported in governmental funds, which focus on how money flows into and out of those funds and the balances left at year-end available for spending in the future years. These funds are reported using an accounting method called modified accrual accounting, which measures cash and all other financial assets that can readily be converted to cash. The governmental fund statements provide a detailed short-term view of the Charter School's general government operations and the basic services it provides. Governmental fund information helps the reader determine whether there are more or fewer financial resources that can be spent in the near future to finance educational programs. The relationship (or differences) between governmental activities (reported in the *Statement of Net Position* and the *Statement of Activities*) and governmental funds is reconciled in the financial statements.

Proprietary Fund

The proprietary fund uses the same basis of accounting as business-type activities; therefore, these statements are essentially the same.

Notes to the Financial Statements

The notes provide additional information that is essential to a full understanding of the data provided in the Charter School-wide and fund financial statements. The notes to the financial statements can be found starting on page 36 of this report.

The Charter School as a Whole

Recall that the *Statement of Net Position* provides the perspective of the Charter School as a whole. Net position may serve over time as a useful indicator of a government's financial position.

The Charter School's financial position is the product of several financial transactions including the net results of activities.

The Charter School's combined Net Deficit was (468,632) for 2016 and its combined Net Position was (\$46,179) for 2015.

Governmental Activities

The Charter School's total revenues were \$6,278,483 for the year ended June 30, 2016 and \$4,897,480 for 2015, this includes \$436,548 for 2016 and \$306,594 for 2015 of state reimbursed TPAF social security and pension contributions.

The total cost of all program and services was \$6,682,483 for 2016 and \$5,263,437 for 2015. Instruction comprises 53% for 2016 of Charter School expenses and 52% for 2015.

MANAGEMENT'S DISCUSSION AND ANALYSIS FOR THE FISCAL YEAR ENDED JUNE 30, 2016 UNAUDITED (CONTINUED)

The *Statement of Activities* shows the cost of program services and the charges for services and grants offsetting those services. Instruction expenses include activities directly dealing with the teaching of pupils and the interaction between teacher and student, including extracurricular activities.

Administration includes expenses associated with administrative and financial supervision of the Charter School.

Support services include the activities involved with assisting staff with the content and process of teaching to students, including curriculum and staff development and the costs associated with operating the facility.

Capital Outlay represents instructional and/or non-instructional equipment purchased and is capitalized when such equipment is over the \$2,000 threshold.

Business-Type Activity

Revenues for the Charter School's business-type activity (food service program and school store) are comprised of charges for services and federal and state reimbursements.

FOOD SERVICE

- Expenses exceeded revenues by \$18,347 for 2016 and \$12,842 for 2015.
- Charges for services represent \$91,748 for 2016 and \$83,527 for 2015 of revenue. This represents amounts paid by patrons for daily food.
- Federal and state reimbursements for meals, including payments for free and reduced lunch, breakfast, and snack programs were \$84,881 for 2016 and \$85,014 for 2015.

AFTER CARE

- Expenses exceeded revenues by \$104 for 2016, while revenues exceeded expenses by \$1,710 for 2015.
- Charges for services represent \$19,972 for 2016 of revenue, and \$5,573 for 2015. This represents amounts paid by patrons for services rendered in the After Care program.

MANAGEMENT'S DISCUSSION AND ANALYSIS FOR THE FISCAL YEAR ENDED JUNE 30, 2016 UNAUDITED (CONTINUED)

The Charter School's Funds

All governmental funds (i.e., general fund and special revenue fund presented in the fund-based statements) are accounted for using the modified accrual basis of accounting. Total revenues amounted to \$6,278,483 for 2016 and \$4,897,480 for 2015; and expenditures were \$6,430,277 for 2016 and \$5,507,772 for 2015. The net change in fund balance for the year was most significant in the general fund, a decrease of \$151,794 in 2016 after a decrease of \$218,263 in 2015.

As demonstrated by the various statements and schedules included on the financial section of this report, the Charter School continues to meet its responsibility for sound financial management. The following schedule presents a summary of the revenues of the governmental funds for the fiscal year ended June 30, 2016, and the amounts and percentages of increases and decreases in relation to prior year amounts.

Revenues	Amount	Percent of Total						
Local Sources State Sources Federal Sources	\$ 3,752,269 2,169,098 357,117	59.76% 34.55% 5.69%	\$	1,069,028 228,019 83,957	39.84% 11.75% 30.74%			
Total	\$ 6,278,484	100.00%	\$	1,381,004				

The following schedule represents a summary of the expenditures of the governmental funds for the fiscal year ended June 30, 2016, and the amounts and percentages of increases in relation to prior year amounts.

Expenditures	 Amount	Percent of Total	(Increase/ Decrease) From 2015	Percent of Increase/ (Decrease)
Instruction Administration Support Services Capital Outlay	\$ 2,762,578 1,729,285 1,798,610 139,804	42.97% 26.89% 27.97% 2.17%	\$	577,719 419,207 316,798 810	26.44% 32.00% 21.38% 0.58%
Total	\$ 6,430,277	100.00%	\$	1,314,534	

Changes in expenditures were the results of varying factors.

MANAGEMENT'S DISCUSSION AND ANALYSIS FOR THE FISCAL YEAR ENDED JUNE 30, 2016 UNAUDITED (CONTINUED)

General Fund Budgeting Highlights

The Charter School's budget is prepared according to New Jersey law, and is based on accounting for certain transactions on a basis of cash receipts, disbursements, and encumbrances. The most significant budgeted fund is the General Fund.

Over the course of the year, the Charter School revised the annual operating budget several times. Revisions in the budget were made to recognize revenues that were not anticipated and to prevent over-expenditures in specific line item accounts.

Capital Assets (Net of Depreciation)

The Charter School had \$225,540 invested in site improvements at the end of the fiscal year 2016.

For the Future

Central Jersey College Prep Charter School is in good financial condition presently. The Charter School is proud of its community support. A major concern is the continued enrollment growth of the Charter School with the increased reliance on federal and state funding.

In conclusion, Central Jersey College Prep Charter School has committed itself to financial excellence for many years. In addition, the Charter School's system for financial planning, budgeting, and internal financial controls are well regarded. The Charter School plans to continue its sound fiscal management to meet the challenge of the future.

Contacting the Charter School's Financial Management

This financial report is designed to provide our citizens, taxpayers, investors, and creditors with a general overview of the Charter School's finances and to show the Charter School's accountability for the money it receives. If you have questions about this report or need additional information, contact Mr. Tarkan Topcuoglu, Chief Education Officer at Central Jersey College Prep Charter School, 17 School House Road, Somerset, New Jersey 08873. Please visit our website at <u>www.cjcollegeprep.org</u>.

BASIC FINANCIAL STATEMENTS

SECTION A – CHARTER SCHOOL-WIDE FINANCIAL STATEMENTS

The statement of net position and the statement of activities display information about the Charter School. These statements include the financial activities of the overall Charter School, except for fiduciary activities. Eliminations have been made to minimize the double-counting of internal activities. These statements distinguish between the governmental and business-type activities of the Charter School.

CENTRAL JERSEY COLLEGE PREP CHARTER SCHOOL

Statement of Net Position June 30, 2016

400570	 ernmental ctivities	ness-Type ctivities	 Total
ASSETS: Cash and Cash Equivalents Interfund Receivables	\$ 824,629 119,190	\$ 3,020	\$ 827,649 119,190
Receivables Prepaid Expenses	260,453 100,000	6,172	266,625 100,000
Capital Assets, Net	 225,540	 11,197	 236,737
Total Assets	 1,529,812	 20,389	 1,550,201
DEFERRED OUTFLOWS OF RESOURCES: Pensions	 262,432	 	 262,432
Total Deferred Outflows of Resources	 262,432	 	 262,432
LIABILITIES: Cash Overdraft			-
Interfund Payable Payable to State Government	92,557 17,307		92,557 17,307
Payable to District Accounts Payable	6,461	14 710	6,461 72,550
Net Pension Liability	 57,837 1,611,512	 14,713	 1,611,512
Total Liabilities	 1,785,674	 14,713	 1,800,387
DEFERRED INFLOWS OF RESOURCES: Pensions	480,877		480,877
Total Deferred Inflows of Resources	 480,877		 480,877
NET POSITION:			
Net Investment in Capital Assets Restricted for:	225,540		225,540
General Fund (Encumbrance Reserve - Current Yr.) Unassigned (Deficit)	 487 (700,334)	 5,676	 487 (694,658)
Total Net Position	\$ (474,307)	\$ 5,676	\$ (468,631)

FRAL JERSEY COLLEGE PREP CHARTER SCHOOL	Statement of Activities
CENTRAL JI	

For The Fiscal Year Ended June 30, 2016

						Progra	Program Revenues			Ľ	Net (Expense) Revenue and Changes In Net Position	e) anges n	
Functions/Programs		Expenses		Indirect Expenses Allocation	Charges for Services	O Ū Ō	Operating Grants and Contributions	Capital Grants and Contributions	U	Governmental Activities	Business-Type Activities	Ð	Total
D													
GOVERNMENTAL ACTIVITIES: Instruction	÷	2,762,578	\$ 9 80	782,065	۰ ب	Ф	112,680	۰ ب	Ф	(3,431,963)	в	ب	(3,431,963)
Administration		791,679	6	164,671						(956,350)			(956,350)
Support Services		1,798,610	c	224,281						(2,022,891)			(2,022,891)
Capital Outlay		139,804	4							(139,804)			(139,804)
Unallocated Depreciation		18,795	6							(18,795)			(18,795)
Total Governmental Activities		5,511,466	ۍ ۵	1,171,017			112,680			(6,569,803)			(6,569,803)
BUSINESS-TYPE ACTIVITIES: Food Service, School Store and After Care		215,052			111,720		84,881				(18,451)	451)	(18,451)
Total Business-Type Activities		215,052	~		111,720		84,881				(18,451)	<u> 451)</u>	(18,451)
Total Primary Government	φ	5,726,518	<u>_</u>		\$ 111,720	Ь	197,561	۰ ه		(6,569,803)	(18,451)	451)	(6,588,254)
					GENERAL REVENUES	ES							
					General Purposes					3,712,643			3,712,643
					Federal and State Aid Not Restricted	vid Not R	testricted			2,413,535			2,413,535
					Investment Earnings	s							
					Miscellaneous Income	ne				39,625			39,625
					Total General Revenues	venues				6,165,803			6,165,803
					Change in Net Position	tion				(404,000)	(18,451)	451)	(422,451)
					Net Position - Beginning of Year	ining of)	Year			(70,307)	24,	24,127	(46,180)
					Net Position/(Deficit) - Ending	t) - Endin	b		ф	(474,307)	\$	5,676 \$	(468,631)

SECTION B - FUND FINANCIAL STATEMENTS

The Individual Fund statements and schedules present more detailed information for the individual fund in a format that segregates information by fund type.

GOVERNMENTAL FUNDS

CENTRAL JERSEY COLLEGE PREP CHARTER SCHOOL

Governmental Funds Balance Sheet June 30, 2016

ASSETS:		General Fund		Special Revenue Fund		Total
Cash and Cash Equivalents	\$	766,517	\$	58,112	\$	824,629
Interfund Receivables	Ŧ	119,190	Ŧ		Ŧ	119,190
Receivables from Other Governments		202,098		58,355		260,453
Security Deposit		100,000				100,000
Total Assets	\$	1,187,805	\$	116,467	\$	1,304,272
LIABILITIES AND FUND BALANCES:						
Liabilities:	¢		¢	00 557	¢	00 557
Interfund Payables	\$	- 17,307	\$	92,557	\$	92,557 17 207
Payables to State Government Payables to District		6,461				17,307 6,461
Accounts Payable		33,927		23,910		57,837
						01,001
Total Liabilities		57,695		116,467		174,162
Fund Balances: Assigned:						
Encumbrances		487				487
Unassigned:						
General Fund		1,129,623				1,129,623
Total Fund Balances		1,130,110		-		1,130,110
Total Liabilities and Fund Balances	\$	1,187,805	\$	116,467		
Amounts reported for <i>governmental activities</i> in the state net position (A-1) are different because:	emer	nt of				
Capital assets used in governmental activities are resources and therefore are not reported in the gr funds. The cost of the assets is \$375,900 and the	overr					
accumulated depreciation is \$150,360.						225,540
Net pension liability of \$1,611,512 ,deferred of \$480,877 less deferred outlows of resou of \$262,432 related to pensions are not rep	rces		es			
in the governmental funds		a				(1,829,957)
Net Position of Governmental Activities					\$	(474,307)

CENTRAL JERSEY COLLEGE PREP CHARTER SCHOOL

Governmental Funds Statement of Revenues, Expenditures, and Changes in Fund Balances For the Fiscal Year Ended June 30, 2016

		General Fund		Special evenue Fund	Total
REVENUES:					
Local Sources:	•	0 740 040	•		0 740 040
Local Tax Levy Miscellaneous	\$	3,712,643	\$	-	3,712,643
Miscellaneous		39,625			 39,625
Total Local Sources		3,752,268		-	3,752,268
State Sources		2,169,098			2,169,098
Federal Sources				357,117	 357,117
Total Revenues		5,921,366		357,117	 6,278,483
EXPENDITURES: Current:					
Instruction		2,492,097		270,481	2,762,578
Administration		1,729,285			1,729,285
Support Services		1,711,974		86,636	1,798,610
Capital Outlay		139,804			 139,804
Total Expenditures		6,073,160		357,117	 6,430,277
NET CHANGE IN FUND BALANCES		(151,794)		-	(151,794)
FUND BALANCES, JULY 1		1,281,904			 1,281,904
FUND BALANCES, JUNE 30	\$	1,130,110	\$	-	\$ 1,130,110

CENTRAL JERSEY COLLEGE PREP CHARTER SCHOOL Reconciliation of the Statement of Revenues, Expenditures and Changes in Fund Balances of Governmental Funds to the Statement of Activities For the Fiscal Year Ended June 30, 2016	
Total net change in fund balances - governmental funds (B-2)	\$ (151,794)
Amounts reported for governmental activities in the statement of activities (A-2) are different because:	
Capital outlays are reported in governmental funds as expenditures. However, on the statement of activities, the cost of those assets which are capitalized are allocated over their estimated useful lives as depreciation expense in the current fiscal year. Depreciation Expense	(18,795)
Pension costs associated with the PERS pension plan are reported in the governmental funds as expenditures in the year the school pension contribution is paid. However, on the statement of activities, the net difference between the current and prior year net pension liability is	
recognized	 (233,411)
Change in net position of governmental activities	\$ (404,000)

B-3

PROPRIETARY FUNDS

CENTRAL JERSEY COLLEGE PREP CHARTER SCHOOL Proprietary Fund Statement of Fund Net Assets June 30, 2016

		Business-7	Гуре Ас	tivites Enterp	orise Funds		
		Food		After			
	5	Service		Care		Total	
ASSETS: Current Assets: Cash and Cash Equivalents: Cash and Cash Equivalents Intergovernmental Accounts Receivable:	\$	-	\$	3,020	\$	3,020	
Federal		6,061				6,061	
State		111				111	
Total Current Assets		6,172		3,020		9,192	
Noncurrent Assets: Capital Assets						-	
Machinery and Equipment		13,575				13,575	
Less Accumulated Depreciation		(2,378)				(2,378)	
		11,197		-		11,197	
Total Assets	\$	17,369	\$	3,020	\$	20,389	
LIABILITIES AND NET POSITION: Liabilities: Current Liabilities:							
Accounts Payable	\$	14,713			\$	14,713	
Total Current Liabilities		14,713		-		14,713	
Net Position: Unassigned		2,656		3,020		5,676	
Total Net Position		2,656		3,020		5,676	
Total Liabilities and Net Position	\$	17,369	\$	3,020	\$	20,389	

The accompanying Notes to Basic Financial Statements are an integral part of this statement.

B-4

Proprietary Fund Statement of Revenues, Expenses, and Changes in Net Position For the Fiscal Year Ended June 30, 2016

	Business-T			tivities Enter	rprise Fund		
	Food			<i></i>			
	Service	9	(Care		Total	
OPERATING REVENUES:							
Charges for Services:							
Daily Sales	\$ 91	,748	\$	19,972	\$	111,720	
Miscellaneous Revenue						-	
Total Operating Revenues	9^	1,748		19,972		111,720	
OPERATING EXPENSES:							
Salaries	68	3,304		20,076		88,380	
Management Fees	8	3,480				8,480	
Supplies and Materials		3,997				18,997	
Depreciation Expense		,868, I				1,868	
Cost of Sales		6,542				86,542	
Miscellaneous Expenses	1(),785				10,785	
Total Operating Expenses	194	1,976		20,076		215,052	
OPERATING INCOME (LOSS)	(103	3,228)		(104)		(103,332)	
NONOPERATING REVENUES:							
State Source:		704				4 704	
State School Lunch Program Federal Source:		1,761				1,761	
National School Breakfast Program	24	1,119				24,119	
National School Lunch Program		9,001				59,001	
National School Snack Program		·				-	
Total Nonoperating Revenues	84	1,881		-		84,881	
CHANGE IN NET POSITION	(18	3,347)		(104)		(18,451)	
TOTAL NET POSITION, JULY 1	2^	I,003		3,124		24,127	
TOTAL NET POSITION, JUNE 30	\$ 2	2,656	\$	3,020	\$	5,676	

The accompanying Notes to Basic Financial Statements are an integral part of this statement.

B-5

Proprietary Fund Statement of Cash Flows For the Fiscal Year Ended June 30, 2016

	Business-Type Activities Enterprise Fund				
		Food	After		
		Service	Care		Total
CASH FLOWS FROM OPERATING ACTIVITIES:					
Cash Received from Customers		90,816	19,972	\$	110,788
Cash Payments to Suppliers and Employees		(178,396)	(20,076)		(198,472)
Net Cash Provided By (Used In) Operating Activities		(87,580)	(104)		(87,684)
CASH FLOWS FROM NONCAPITAL FINANCING ACTIVITIES: Cash Received From State And Federal Reimbursements Transfers In		84,881			84,881 -
Net Cash Provided By Noncapital Financing Activities		84,881			84,881
CASH FLOWS FROM CAPITAL AND RELATED FINANCING ACTIVITIES:					
Acquisition And Construction Of Capital Assets		(8,475)			(8,475)
Net Cash Used For Capital And Related Financing Activities		(8,475)			(8,475)
Net Increase (Decrease) In Cash And Cash Equivalents		(11,174)	(104)		(11,278)
Net Transfers to other Enterprise Operations.			3,123		3,123
Cash And Cash Equivalents, Beginning Of Year		11,174			11,174
Cash And Cash Equivalents, End Of Year	\$		\$ 3,020	\$	3,020
Reconciliation of Operating Loss to Net Cash Provided By (Used in) Operating Activities:					
Operating Income (Loss) Used in Operating Activities Depreciation	\$	(103,230) 1,868	\$ (104)	\$	(103,334) 1,868
Change in Assets and Liabilities: Increase in Receivables From Other Governments		(931)			(931)
Net Cash Provided By (Used In) Operating Activities	\$	(87,580)	\$ (104)	\$	(87,684)

The accompanying Notes to Basic Financial Statements are an integral part of this statement.

B-6

FIDUCIARY FUNDS

Fiduciary Funds Statement of Fiduciary Net Position June 30, 2016

	Com	nployment pensation surance	Agency Fund		
ASSETS: Cash and Cash Equivalents	\$	2,282	\$	37,536	
Total Assets		2,282	\$	37,536	
LIABILITIES: Interfund Accounts Payable Due to Student Groups			\$	26,633 10,905	
Total Liabilities		-	\$	37,538	
NET POSITION: Held in Trust for Claims		2,282			
Total Net Position	\$	2,282			

The accompanying Notes to Basic Financial Statements are an integral part of this statement.

Fiduciary Funds Statement of Changes in Fiduciary Net Position For the Fiscal Year Ended June 30, 2016

	Comp	ployment pensation urance
ADDITIONS: Employee Contributions Board Contributions	\$	7,674 13,995
Total Additions		21,669
DEDUCTIONS: Payment of Claims		19,136
Total Deductions		19,136
CHANGE IN NET POSITION		2,533
NET POSITION - BEGINNING OF THE YEAR		(251)
NET POSITION - END OF THE YEAR	\$	2,282

The accompanying Notes to Basic Financial Statements are an integral part of this statement.

NOTES TO THE FINANCIAL STATEMENTS

Notes to the Financial Statements June 30, 2016

NOTE 1: SUMMARY OF SIGNIFICANT ACCOUNTING POLICIES

The financial statements of the Board of Education (Board) of Central Jersey College Prep Charter School have been prepared in conformity with generally accepted accounting principles (GAAP) as prescribed by the Governmental Accounting Standards Board (GASB). The GASB is the accounting standard-setting body responsible for establishing governmental accounting and financial reporting principles. The more significant of the Board's accounting policies are described below.

A. <u>Reporting Entity</u>

The Charter School is an instrument of the State of New Jersey, established to function as an educational institution. Its mission is to establish a charter school to serve as a neighborhood resource and as a model for other similar schools. Central Jersey College Prep Charter School is committed to achieving the New Jersey Core Curriculum Content Standards and producing high academic achievement by all students. The Charter School will integrate a holistic curriculum, utilize learner center techniques, family and care giver centered approaches, comprehensive community involvement, cutting edge technology and an intimate nurturing environment that will enhance positive self-images.

The primary criterion for including activities within the Charter School's reporting entity, as set forth in Section 2100 of the GASB's <u>Codification of Governmental</u> <u>Accounting and Financial Reporting Standards</u>, is the degree of oversight responsibility maintained by the Charter School management. Oversight responsibility includes financial interdependency, selection of governing authority, designation of management, and ability to significantly influence operations and accountability for fiscal matters. The combined financial statements include all funds and account groups of the Charter School.

B. Basis of Presentation, Basis of Accounting

The Charter School's basic financial statements consist of Charter School-wide statements, including a statement of net position and a statement of activities, and fund financial statements which provide a more detailed level of financial information.

Charter School-Wide Statements: The statement of net position and the statement of activities display information about the Charter School as a whole. These statements include the financial activities of the overall Charter School, except for fiduciary activities. Eliminations have been made to minimize the double-counting of internal activities. These statements distinguish between the governmental and business-type activity of the Charter School. Governmental activities generally are financed through intergovernmental revenues, and other non-exchange transactions. Business-type activities are financed in whole or in part by fees charged to external parties.

Notes to the Financial Statements June 30, 2016

NOTE 1: SUMMARY OF SIGNIFICANT ACCOUNTING POLICIES (CONTINUED)

Basis of Presentation, Basis of Accounting (Continued)

The statement of net position presents the financial condition of the governmental and business-type activity of the Charter School at fiscal year end. The statement of activities presents a comparison between direct expenses and program revenues for the business-type activity of the Charter School and for each function of the Charter School's governmental activities. Direct expenses are those that are specifically associated with a program or function and, therefore, are clearly identifiable to a particular function.

Program revenues include (a) fees and charges paid by the recipients of goods or services offered by the programs and (b) grants and contributions that are restricted to meeting the operational or capital requirements of a particular program. Revenues that are not classified as program revenues are presented as general revenues. The comparison of direct expenses with program revenues identifies the extent to which each governmental function or business segment is self-financing or draws from the general revenues of the Charter School.

Fund Financial Statements: During the fiscal year, the Charter School segregates transactions related to certain Charter School functions or activities in separate funds in order to aid financial management and to demonstrate legal compliance. The fund financial statements provide information about the Charter School's funds, including its fiduciary funds. Separate statements for each fund category — governmental, proprietary, and *fiduciary* — are presented. The New Jersey Department of Education (NJDOE) has elected to require New Jersey Charter Schools to treat each governmental fund as a major fund in accordance with the option noted in GASB No. 34, paragraph 76. The NJDOE believes that the presentation of all funds as major is important for public interest and to promote consistency among Charter School financial reporting models.

The Charter School reports the following governmental funds:

<u>General Fund</u>: The general fund is the general operating fund of the Charter School and is used to account for all expendable financial resources except those required to be accounted for in another fund. Included are certain expenditures for vehicles and movable instructional or non-instructional equipment which are classified in the capital outlay sub-fund.

As required by the New Jersey State Department of Education, the Charter School includes budgeted capital outlay in this fund. Generally accepted accounting principles as they pertain to governmental entities state that general fund resources may be used to directly finance capital outlays for long-lived improvements as long as the resources in such

Notes to the Financial Statements June 30, 2016

NOTE 1: SUMMARY OF SIGNIFICANT ACCOUNTING POLICIES (CONTINUED)

Basis of Presentation, Basis of Accounting (Continued)

cases are derived exclusively from unrestricted revenues. Resources for budgeted capital outlay purposes are normally derived from State of New Jersey Aid and appropriated fund balance. Expenditures are those that result in the acquisition of or additions to fixed assets for land, existing buildings, improvements of grounds, construction of buildings, additions to or remodeling of buildings and the purchase of built-in equipment. These resources can be transferred from and to Current Expense by Board resolution.

<u>Special Revenue Fund</u>: The special revenue fund is used to account for the proceeds of specific revenue from State and Federal Government, (other than major capital projects, debt service or the enterprise funds) and local appropriations that are legally restricted to expenditures for specified purposes.

Capital Projects Fund: Not Applicable.

The Charter School reports the following proprietary funds:

Enterprise (Food Services and After Care) Fund: The enterprise fund accounts for all revenues and expenses pertaining to the Charter School's Food Service operations, and After School Care services. These funds are utilized to account for operations that are financed and operated in a manner similar to private business enterprises. The stated intent is that the costs (i.e. expenses including depreciation and indirect costs) of providing goods or services to the students on a continuing basis are financed or recovered primarily through user charges.

Additionally, the Charter School reports the following fund type:

<u>Fiduciary Funds</u>: The Fiduciary Funds are used to account for assets held by the Charter School on behalf of others which includes Net Payroll Fund, Payroll Agency Fund and Unemployment Compensation Trust Fund.

Basis of Accounting

Basis of accounting determines when transactions are recorded in the financial records and reported on the financial statements.

Charter School-wide, Proprietary, and Fiduciary Fund Financial Statements: The financial statements are prepared using the accrual basis of accounting. Governmental funds use the modified accrual basis of accounting; the enterprise fund and fiduciary funds use the accrual basis of accounting. Differences in the accrual and modified accrual basis of accounting arise in the recognition of revenue, the recording of deferred revenue, and in the presentation of expenses versus expenditures.

Notes to the Financial Statements June 30, 2016

NOTE 1: <u>SUMMARY OF SIGNIFICANT ACCOUNTING POLICIES (CONTINUED)</u>

Basis of Presentation, Basis of Accounting (Continued)

The Charter School is entitled to receive monies under the established payment schedule and the unpaid amount is considered to be an "accounts receivable". Revenue from grants, entitlements, and donations is recognized in the fiscal year in which all eligibility requirements have been satisfied.

Governmental Fund Financial Statements: Governmental funds are reported using the current financial resources measurement focus and the modified accrual basis of accounting. Under this method, revenues are recognized when measurable and available. "Measurable" means the amount of the transaction can be determined and "available" means collectible within the current period or soon enough thereafter to be used to pay liabilities of the current period. Expenditures are recorded when the related fund liability is incurred, except for principal and interest on general long-term debt, claims and judgments, and compensated absences, which are recognized as expenditures to the extent they have matured. General capital asset acquisitions are reported as expenditures in governmental funds. Proceeds of general long-term debt and acquisitions under capital leases are reported as other financing sources.

All governmental and business-type activities and enterprise funds of the Charter School follow FASB Statements and Interpretations issued on or before November 30, 1989, Accounting Principles Board Opinions, and Accounting Research Bulletins, unless those pronouncements conflict with GASB pronouncements. Charter Schools also have the option of following subsequent private-sector guidance for their business-type activities and enterprise funds, subject to this same limitation. The Board has elected not to follow FASB guidance issued subsequent to November 30, 1989.

C. <u>Budgets/Budgetary Control</u>

Annual appropriated budgets are prepared in the spring of each year for the general and special revenue funds. Budgets are prepared using the modified accrual basis of accounting except for special revenue funds. The legal level of budgetary control is established at line item accounts within each fund. Line item accounts are defined as the lowest (most specific) level of detail as established pursuant to the minimum chart of accounts referenced in N.J.A.C. 6:20-2A.2 (m) 1. All budget amendments/transfers must be approved by School Board resolution.

All budget amounts presented in the accompanying supplementary information reflect the original budget and the amended budget (which have been adjusted for legally authorized revisions of the annual budgets during the year).

Appropriations, except remaining project appropriations, encumbrances, and unexpended grant appropriations, lapse at the end of each fiscal year. The capital projects fund presents the remaining project appropriations compared to current year expenditures.

Notes to the Financial Statements June 30, 2016

NOTE 1: <u>SUMMARY OF SIGNIFICANT ACCOUNTING POLICIES (CONTINUED)</u>

Budgets/Budgetary Control (Continued)

Formal budgetary integration into the accounting system is employed as a management control device during the fiscal year. For governmental funds, there are no substantial differences between the budgetary basis of accounting and generally accepted accounting principles (GAAP) with the exception of the special revenue fund as noted below. Encumbrance accounting is also employed as an extension of formal budgetary integration in the governmental fund types. Unencumbered appropriations lapse at fiscal year end.

The accounting records of the special revenue fund are maintained on the grant accounting budgetary basis. The grant accounting budgetary basis differs from GAAP in that the grant accounting budgetary basis recognizes encumbrances as expenditures and also recognizes the related revenues, whereas the GAAP basis does not. Sufficient supplemental records are maintained to allow for the presentation of GAAP basis financial reports.

The following presents a reconciliation of the special revenue funds from the budgetary basis of accounting to the GAAP basis of accounting:

Total Revenues & Expenditures		
(Budgetary Basis)	\$ 357,117	\$ 273,160
Adjustments:		
Less Encumbrances at June 30, 2016	-	-
Plus Encumbrances at June 30, 2015	 -	
Total Revenues and Expenditures		
(GAAP Basis)	\$ 357,117	\$ 273,160

Encumbrances Accounting

Under encumbrance accounting purchase orders, contracts and other commitments for the expenditure of resources are recorded to reserve a portion of the applicable appropriation. Open encumbrances in governmental funds, other than the special revenue fund, are reported as reservations of fund balances at fiscal year end as they do not constitute expenditures or liabilities but rather commitments related to unperformed contracts for goods and services.

Open encumbrances in the special revenue fund for which the Charter School has received advances are reflected in the balance sheet as deferred revenues at fiscal year end.

The encumbered appropriation authority carries over into the next fiscal year. An entry will be made at the beginning of the next fiscal year to increase the appropriation reflected in the certified budget by the outstanding encumbrance amount as of the current fiscal year end.

Notes to the Financial Statements June 30, 2016

NOTE 1: SUMMARY OF SIGNIFICANT ACCOUNTING POLICIES (CONTINUED)

D. Assets, Liabilities, and Equity

Interfund Transactions:

Transfers between governmental and business-type activities on the Charter School - wide statements are reported in the same manner as general revenues.

Exchange transactions between funds are reported as revenues in the seller funds and as expenditures/expenses in the purchaser funds. Flows of cash or goods from one fund to another without a requirement for repayment are reported as interfund transfers. Interfund transfers are reported as other financing sources/uses in governmental funds and after non-operating revenues/expenses in the enterprise fund. Repayments from funds responsible for particular expenditures/expenses to the funds that initially paid for them are not presented on the financial statements.

Inventories:

Inventory purchases, other than those recorded in the enterprise fund, are recorded as expenditures during the year of purchase. Enterprise fund inventories are valued at cost, which approximates market, using the first-in/first-out (FIFO) method.

Allowance for Uncollectible Accounts:

No allowance for uncollectible accounts has been recorded as all amounts are considered collectible.

Capital Assets:

The Charter School has established a formal system of accounting for its capital assets. Purchased or constructed capital assets are reported at cost. Donated capital assets are valued at their estimated fair market value on the date received. The cost of normal maintenance and repairs that do not add to the value of the asset or materially extend assets' lives are not capitalized. The Charter School does not possess any infrastructure. The capitalization threshold used by Charter Schools in the State of New Jersey is \$2,000.

All reported capital assets except for land are depreciated. Depreciation is computed using the straight-line method under the half-year convention over the following estimated useful lives:

Asset Class	Estimated Useful				
	Lives				
Office & Computer Equipment	10-15				
Instructional Equipment	10				
Grounds Equipment	15				

Notes to the Financial Statements June 30, 2016

NOTE 1: <u>SUMMARY OF SIGNIFICANT ACCOUNTING POLICIES (CONTINUED)</u>

Assets, Liabilities, and Equity (Continued)

In the fund financial statements, fixed assets used in governmental fund operations are accounted for as capital outlay expenditures of the governmental fund upon acquisition. Fixed assets are not capitalized and related depreciation is not reported in the fund financial statements.

Deferred Revenue:

Deferred revenue arises when assets are recognized before revenue recognition criteria have been satisfied. Grants and entitlement received before the eligibility requirements are met are also recorded as deferred revenue.

Accrued Liabilities and Long-Term Obligations:

All payables, accrued liabilities, and long-term obligations are reported on the Charter School - wide financial statements. In general, governmental fund payables and accrued liabilities that, once incurred, are paid in a timely manner and in full from current financial resources, are reported as obligations of the funds.

Net Position:

Net position represents the difference between assets and liabilities. Net investment in capital assets consists of capital assets, net of accumulated depreciation, reduced by the outstanding balance of any borrowing used for the acquisition, construction, or improvement of those assets. Net position are reported as restricted when there are limitations imposed on their use either through the enabling legislation adopted by the Charter School or through external restrictions imposed by creditors, grantors, or laws or regulations of other governments. The Charter School's policy is to first apply restricted resources when an expense is incurred for purposes for which both restricted and unrestricted net position is available.

Fund Balance Reserves:

The Charter School reserves those portions of fund balance which are legally segregated for a specific future use or which do not represent available expendable resources and, therefore, are not available for appropriation or expenditure. Unreserved fund balance indicates that portion which is available for appropriation in future periods. A fund balance reserve has been established for encumbrances.

Notes to the Financial Statements June 30, 2016

NOTE 1: <u>SUMMARY OF SIGNIFICANT ACCOUNTING POLICIES (CONTINUED)</u>

Assets, Liabilities, and Equity (Continued)

<u>Revenues — Exchange and Non-exchange Transactions:</u>

Revenue resulting from exchange transactions, in which each party gives and receives essentially equal value, is recorded on the accrual basis when the exchange takes place. On the modified accrual basis, revenue is recorded in the fiscal year in which the resources are measurable and become available. Available means the resources will be collected within the current fiscal year or are expected to be collected soon enough thereafter to be used to pay liabilities of the current fiscal year. For the Charter School, available means within sixty days of the fiscal year end.

Non-exchange transactions, in which the Charter School receives value without directly giving equal value in return, include grants, entitlements, and donations. Revenue from grants, entitlements, and donations are recognized in the fiscal year in which all eligibility requirements have been satisfied. Eligibility requirements include timing requirements, which specify the year when the resources are required to be used or the fiscal year when use is first permitted; matching requirements, in which the Charter School must provide local resources to be used for a specified purpose; and expenditure requirements, in which the resources are provided to the Charter School on a reimbursement basis. On the modified accrual basis, revenue from non-exchange transactions must also be available before it can be recognized.

Under the modified accrual basis, the following revenue sources are considered to be both measurable and available at fiscal year end: interest and tuition.

Operating Revenues and Expenses:

Operating revenues are those revenues that are generated directly from the primary activity of the enterprise fund. For the Charter School, these revenues are sales for food service. Operating expenses are necessary costs incurred to provide the service that is the primary activity of the enterprise fund.

Allocation of Indirect Expenses:

The Charter School reports all direct expenses by function in the Statement of Activities. Direct expenses are those that are clearly identifiable with a function. Indirect expenses are allocated to functions but are reported separately in the Statement of Activities. Employee benefits, including the employer's share of social security, workers compensation, and medical and dental benefits, were allocated based on salaries of that program. Depreciation expense, where practicable, is specifically identified by function and is included in the indirect expense column of the Statement of Activities. Depreciation expense that could not be attributed to a specific function is considered an indirect expense and is reported separately on the Statement of Activities. Interest on long-term debt is considered an indirect expense and is reported separately on the Statement of Activities.

Notes to the Financial Statements June 30, 2016

NOTE 1: <u>SUMMARY OF SIGNIFICANT ACCOUNTING POLICIES (CONTINUED)</u>

Assets, Liabilities, and Equity (Continued)

Extraordinary and Special Items:

Extraordinary items are transactions or events that are unusual in nature and infrequent in occurrence. Special items are transactions or events that are within the control of management and are either unusual in nature or infrequent in occurrence. Neither of these types of transactions occurred during the fiscal year.

Management Estimates:

The preparation of financial statements in conformity with generally accepted accounting principles requires management to make estimates and assumptions that affect the reported amounts of revenues and expenditures/expenses during the reporting period. Actual results could differ from those estimates.

Accrued Salaries and Wages:

Certain Charter School employees who provide services to the Charter School over the ten-month academic year have the option to have their salaries evenly disbursed during the entire twelve-month year. New Jersey statutes require that these earned but undisbursed amounts be retained in a separate bank account.

E. <u>PENSIONS</u>

For purposes of measuring the net pension liability, deferred outflows of resources and deferred inflows of resources related to pensions, and pension expense, information about the fiduciary net pension of the State of New Jersey Public Employees' Retirement System (PERS) and the State of New Jersey Teachers' Pension and Annuity Fund (TPAF) and additions to/deductions from the PERS's and TPAF's net position have been determined on the same basis as they are reported by the PERS and the TPAF. For this purpose, benefit payments (including refunds of employee contributions) are recognized when due and payable in accordance with the benefit terms. Pension Plan investments are reported at fair value.

F. IMPACT OF RECENTLY ISSUED ACCOUNTING POLICIES

Adopted Accounting Pronouncements

For the year ended June 30, 2016, the Charter School implemented GASB Statement No. 72, *Fair Value Measurement and Application*. As a result of implementing this statement, the Charter School is required to measure certain investments at fair value for financial reporting purposes. In addition, the Charter

Notes to the Financial Statements June 30, 2016

NOTE 1: SUMMARY OF SIGNIFICANT ACCOUNTING POLICIES (CONTINUED)

Impact of Recently Issued Accounting Principles (Continued)

School is required to measure donated capital assets at acquisition value (an entry price); these assets were previously required to be measured at fair value. Statement No. 72 requires disclosures to be made about fair value measurements, the level of fair value hierarchy, and valuation techniques. Implementation of this Statement did not impact the Charter School's financial statements.

The Charter School implemented GASB Statement No. 73, Accounting and Financial Reporting for Pensions and Related Assets that are Not Within the Scope of GASB Statement 68, and Amendments to Certain Provisions of GASB Statements 67 and 68. Implementation of this Statement did not impact the Charter School's financial statements.

The Charter School implemented GASB Statement No. 76, *The Hierarchy of Generally Accepted Accounting Principles for State and Local Governments.* Implementation of this Statement did not impact the Charter School's financial statements.

Recently Issued and Adopted Accounting Pronouncements

The GASB has issued the following Statements which will become effective in future years as shown below:

Statement No. 74, *Financial Reporting for Postemployment Benefit Plans Other Than Pension Plans.* The objective of this Statement is to improve the usefulness of information about postemployment benefits other than pensions (other postemployment benefits or OPEB) included in the general purpose external financial reports of state and local governmental OPEB plans for making decisions and assessing accountability. This Statement results from a comprehensive review of the effectiveness of existing standards of accounting and financial reporting for all postemployment benefits (pensions and OPEB) with regard to providing decision-useful information, supporting assessments of accountability and interperiod equity, and creating additional transparency. This Statement will be effective for the year ended June 30, 2017. Management does not expect this Statement to impact the Charter School's financial statements.

Statement No. 75, Accounting and Financial Reporting for Post-Employment Benefits Other Than Pensions. This Statements replaces the requirements of Statement No. 45, Accounting and Financial Reporting by Employers for Post-Employment Benefits Other Than Pensions, as amended, and No. 57, OPEB Measurements by Agency Employers and Agent Multi-Employer Plans, for OPEB Statement No. 74, Financial Reporting for Post-Employment Benefit Plans Other Than Pension Plans, establishes new accounting and financial reporting requirements for OPEB Plans. This Statement will be effective for the year ended June 30, 2018. Management has not yet determined the potential impact on the Charter School's financial statements.

Notes to the Financial Statements June 30, 2016

NOTE 1: SUMMARY OF SIGNIFICANT ACCOUNTING POLICIES (CONTINUED)

Impact of Recently Issued Accounting Principles (Continued)

Statement No. 77, *Tax Abatement Disclosures.* This Statement requires governments that enter into tax abatement agreements to disclose information about those agreements. This Statement will be effective for the year ended June 30, 2017. Management does not expect this Statement to impact the Charter School's financial statements.

Statement No. 78, *Pensions Provided Through Certain Multiple-Employer Defined Benefit Pension Plans.* The objective of this Statement is to address a practice issue regarding the scope and applicability of Statement No. 68, *Accounting and Financial Reporting for Pensions.* This Statement will be effective for the year ended June 30, 2017. Management does not expect this Statement to impact the Charter School's financial statements.

Statement No. 79, *Certain External Investment Pools and Pool Participants*. This Statement addresses accounting and financial reporting for certain external investment pools and pool participants. This Statement will be effective for the year ended June 30, 2017. Management does not expect this Statement to impact the Charter School's financial statements.

Statement No. 80, *Blending Requirements for Certain Component Units – an amendment of GASB Statement No. 14.* The objective of this Statement is to improve financial reporting by clarifying the financial statement presentation requirements for certain component units. This Statement amends the blending requirements established in paragraph 53 of Statement No. 14, *The Financial Reporting Entity, as amended.* This Statement will be effective for the year ended June 30, 2018.

Management does not expect this Statement to impact the Charter School's financial statements.

Statement No. 81, *Irrevocable Split-Interest Agreements*. The objective of this Statement is to improve accounting and financial reporting for irrevocable split-interest agreements by providing recognition and measurement guidance for situations in which a government is a beneficiary of the agreement. This Statement will be effective for the year ended June 30, 2018. Management does not expect this Statement to impact the Charter School's financial statements.

Statement No. 82, Pension Issues – an amendment of GASB Statements No. 67, 68 and 73. The objective of this Statement is to address certain issues that have been raised with respect to Statements No. 67, Financial Reporting for Pension Plans, No. 68, Accounting and Financial Reporting for Pensions, and No. 73, Accounting and Financial Reporting for Pensions and Related Assets That Are Not Within The Scope of GASB Statement 68, and Amendments to Certain Provisions of GASB Statements 67 and 68. This Statement will be effective for the year ended June 30, 2018. Management has not yet determined the potential impact on the Charter School's financial statements.

Notes to the Financial Statements June 30, 2016

NOTE 2: CASH AND CASH EQUIVALENTS AND INVESTMENTS

Cash and cash equivalents includes amounts in deposits, money market accounts and short-term investments with original maturities of three months or less.

Investments are stated at cost, or amortized cost, which approximates market. The amortized cost method involves valuing a security at its cost on the date of purchase and thereafter assuming a constant amortization to maturity of any discount or premium. The Board classifies certificates of deposit which have original maturity dates of more than three months but less than twelve months from the date of purchase, as investments.

GASB Statement No. 40 replaces in part, and otherwise modifies the prior GASB Statement No. 3, in addressing the requirements for disclosure of the level of custodial credit risk assumed by the Board in its cash, cash equivalents and investments.

As a result of GASB 40, effective June 15, 2004, custodial credit risk disclosures are limited to deposits that are not covered by depository insurance and are (a) uncollateralized; (b) collateralized with securities held by the pledging financial institution, or (c) collateralized with securities held by the pledging financial institution's trust department or agent but not in the depositor-government's name. Investment securities that are uninsured, are not registered in the name of the government, and are held by either (a) the counterparty or (b) the counterparty's trust department or agent but not in the government's name. The previous GASB Statement No. 3 disclosures generally referred to as Category 1 and Category 2 deposits and investments are eliminated. However, GASB No. 40 does not change the required disclosure of authorized investments or the requirements for reporting certain repurchase agreements and reverse repurchase agreements, and it maintains, with modification, the level-of-detail disclosure requirements of GASB Statement No. 3.

Deposits

New Jersey statutes require that Charter Schools deposit public funds in public depositories located in New Jersey which are insured by the Federal Deposit Insurance Corporation, the Federal Savings and Loan Insurance Corporation, or by any other agency of the United States that insures deposits made in public depositories. Charter Schools are also permitted to deposit public funds in the State of New Jersey Cash Management Fund.

New Jersey statutes require public depositories to maintain collateral for deposits of public funds that exceed depository insurance limits as follows:

The market value of the collateral must equal at least five percent of the average daily balance of collected public funds on deposit.

Notes to the Financial Statements June 30, 2016

NOTE 2: CASH AND CASH EQUIVALENTS AND INVESTMENTS (CONTINUED)

Deposits (Continued)

In addition to the above collateral requirement, if the public funds deposited exceed 75% of the capital funds of the depository, the depository must provide collateral having a market value at least equal to 100% of the amount exceeding 75%.

All collateral must be deposited with the Federal Reserve Bank of New York, the Federal Reserve Bank of Philadelphia, the Federal Home Loan Bank of New York, or a banking institution that is a member of the Federal Reserve System and has capital funds of not less than \$25,000,000.

Investments

New Jersey statutes permit the Board to purchase the following types of securities:

- a. Bonds or other obligations of the United States or obligations guaranteed by the United States.
- b. Bonds of any Federal Intermediate Credit Bank, Federal Home Loan Bank, Federal National Mortgage Agency or of any United States Bank for Cooperatives which have a maturity date not greater than twelve months from the date of purchase.
- c. Bonds or other obligations of the Charter School.

As of June 30, 2016, cash and cash equivalents of the Charter School consisted of the following:

	General	Special	Proprietary	Fiduciary	
	 Fund	Revenue	Fund	Funds	 Total
Operating					
Account	\$ 766,517	\$ 58,112	3,020	\$ 39,820	\$ 867,469

The carrying amount of the Board's cash and cash equivalents at June 30, 2016 was \$867,469 and the bank balance was \$983,828. All bank balances were covered by federal depository insurance and/or covered by a collateral pool maintained by the banks as required by New Jersey statutes.

Notes to the Financial Statements June 30, 2016

NOTE 2: CASH AND CASH EQUIVALENTS AND INVESTMENTS (CONTINUED)

Risk Category

All bank deposits, as of the balance sheet date, are entirely insured or collateralized by a collateral pool maintained by public depositories as required by the Governmental Unit Deposit Protection Act. Although GASB Statement No. 40 eliminated Categories 1 and 2 as previously established by GASB Statement No. 3, it maintained, with modification, the level-of-disclosure requirements of GASB Statement No. 3.

As of June 30, 2016, the Board had funds invested and on deposit in checking accounts. These funds constitute "deposits with financial institutions" as defined by GASB Statement No. 3 and modified by GASB Statement No. 40, and as such, are deposits that are insured or collateralized with securities held by the Board or by its agent in the Board's name, both at year-end and throughout the year.

New Jersey Cash Management Fund

All investments in the Fund are governed by the regulations of the Investment Council, which prescribe specific standards designed to insure the quality of investments and to minimize the risks related to investments. In all the years of the Division of Investment's existence, the Division has never suffered a default of principal or interest on any short-term security held by it due to the bankruptcy of a securities issuer; nevertheless, the possibility always exists, and for this reason a reserve is being accumulated as additional protection for the "Otherthan-State" participants. In addition to the Council regulations, the Division sets further standards for specific investments and monitors the credit of all eligible securities issuers on a regular basis.

As of June 30, 2016, the Charter School had no funds on deposit with the New Jersey Cash Management Fund.

NOTE 3: <u>RECEIVABLES</u>

Receivables at June 30, 2016, consisted of accounts, intergovernmental, grants, and miscellaneous.

All receivables are considered collectible in full. A summary of the principal items of intergovernmental receivables follows:

Notes to the Financial Statements June 30, 2016

NOTE 3: <u>RECEIVABLES (CONTINUED)</u>

	Gove	Governmental Fund		ernmental Wide								
	F	Financial										inancial
	St	Statements		atements								
State Aid	\$	198,019	\$	198,130								
Federal Aid		58,355		64,416								
Other		4,079		4,079								
Gross Receivables		260,453		266,625								
Less: Allowance for Uncollectibles		-		-								
Total Receivables, Net	\$	260,453	\$	266,625								

NOTE 4: INTERFUND TRANSFERS AND BALANCES

Transfers between funds are used to repay expenses paid by another fund.

The following interfund balances remained on the fund financial statements at June 30, 2016:

		nterfund	Interfund		
Fund	R	eceivable		Payable	
General Fund	\$	119,190	\$	-	
Special Revenue Fund				92,557	
Fiduciary Fund				26,633	
Total	\$	119,190	\$	119,190	

NOTE 5: <u>CAPITAL ASSETS</u>

Capital asset activity for the fiscal year ended June 30, 2016, was as follows:

	Beginning Balance		Additions		Retirements		Ending Balance	
Governmental Activities:								
Capital Assets Being Depreciated:								
Site Improvements	\$	375,900	\$	-	\$	-	\$	375,900
Totals at Historical Cost		375,900		-		-		375,900
Less Accumulated Depreciation For:							-	
Site Improvements		131,565		18,795		-		150,360
Total Accumulated Depreciation	-	131,565		18,795		-		150,360
Total Capital Assets Being Depreciated,								
Net of Accumulated Depreciation		244,335		(18,795)		-		225,540
Government Activity Capital Assets, Net	\$	244,335	\$	(18,795)	\$	-	\$	225,540

On January 11, 2001, the NJ State Department of Education announced that effective July 1, 2001, the capitalization threshold used by Charter Schools in the State of New Jersey is increased to \$2,000. The previous threshold was \$500.

Notes to the Financial Statements June 30, 2016

NOTE 5: CAPITAL ASSETS (CONTINUED)

Applying the higher capitalization threshold retroactively (removal of old assets from the General Fixed Assets Account Group) will be permitted by the State regulations in situations where (1) the assets have been fully depreciated, or (2) the assets have exceeded their useful lives. The retirement of machinery and equipment is due to the retroactive application of the higher threshold of equipment capitalization. That is, the Charter School has removed from their records assets with a historical cost greater than \$500 but not greater than \$2,000 that were fully depreciated or had exceeded their useful lives.

Depreciation expense of \$18,795 was charged to an unallocated function.

NOTE 6: <u>RENTAL LEASES</u>

The school leased space at 17 Schoolhouse Road, Somerset, New Jersey under an initial lease agreement for four (4) years commencing July 15, 2008 and ending July 14, 2012. The lease was amended by way of letter dated June 19, 2011, whereby the school was granted an option to renew the lease for two (2) additional years. The original lease required annual rental payments of \$290,000. By way of the aforementioned Letter Amendment, the annual rental for the period beginning July 15, 2011 and ending July 14, 2012 was increased to \$330,000. The annual rental for the July 15, 2012-July 14, 2014 period would increase to \$340,000 annually. By way of letter dated October 31, 2013, the lease was extended to July 14, 2015, with an automatic five-year extension thru July 14, 2020. The school entered in an additional lease agreement, dated April 22, 2015, for use of additional space due to the expansion of the school to lower grades. The term of said additional lease coincides with the main lease, and expires on July 14, 2020. Total rental payments amounted to \$595,008 for the year ended June 30, 2016. Future minimum lease payments are as follows:

2017	640,008
2018	698,508
2019	774,564
2020	 873,420
Total minimum lease payments	\$ 2,986,500

NOTE 7: <u>PENSION PLANS</u>

Substantially all the Board's employees participate in one of the two contributory, defined benefit public employee systems: the Teachers' Pension and Annuity Fund (TPAF) or the Public Employee's Retirement System (PERS) of New Jersey; or the Defined Contribution Retirement Program (DCRP).

Notes to the Financial Statements June 30, 2016

NOTE 7: PENSION PLANS (CONTINUED)

Public Employees' Retirement System (PERS)

Plan Description

The State of New Jersey, Public Employees; Retirement System (PERS) is a cost-sharing multiple-employer defined benefit pension plan administered by the State of New Jersey, Division of Pensions and Benefits (the Division). For additional information about the PERS, please refer to the Division's Comprehensive Annual Financial Report (CAFR) which can be found at www.state.nj.us/treasury/pensions/annrpts.shtml.

Benefits Provided

The vesting and benefit provisions are set by N.J.S.A. 43:15A. PERS provides retirement, death and disability benefits. All benefits vest after ten years of service, except for medical benefits, which vest after 25 years of service or under the disability provisions of PERS. The following represents the membership tiers for PERS:

Tier	Descriptions
1	Members who were enrolled prior to July 1, 2007
2	Members who were eligible to enroll on or after July 1, 2007 and prior to November 2, 2008
3	Members who were eligible to enroll on or after November 2, 2008, 2010 and prior to May 22, 2010
4	Members who were eligible to enroll on or after May 22, 2010 and prior to June 28, 2011
5	Members who were eligible to enroll on or after June 28, 2011

Service retirement benefits of 1/55th of final average salary for each year of service credit is available to Tiers 1 and 2 members upon reaching age 60 and to Tier 3 members upon reaching 62. Service retirement benefits of 1/60th of final average salary for each year of service credit is available to Tier 4 members upon reaching age 62 and to tier 5 members upon 65. Early retirement benefits are available to Tiers 1 and 2 members before reaching age 60, to Tiers 3 and 4 before age 62 with 25 or more years of service credit and Tier 5 with 30 more years of service credit before age 65. Benefits are reduced by a fraction of a percent for each month that a members retires prior to the age of which a member can receive full early retirement benefits in accordance with their respective tier. Tier 1 members can receive an unreduced benefit from age 50 to age 60 if they have at least 25 years of service credit and have not reached the service retirement age for the respective tier.

Notes to the Financial Statements June 30, 2016

NOTE 7: <u>PENSION PLANS (CONTINUED)</u>

Contributions

The contribution policy for PERS is set by N.J.S.A. 15A and required contributions by active members and contributing members. The local employers' contribution amounts are based on an actuarially determined rate which includes the normal cost and unfunded accrued liability. Chapter 19, P.L. 2009 provided an option for local employers of PERS to contribute 50% of normal and accrued liability contribution amounts certified for payments due in State fiscal year 2009. Such employers will be credited with the full payment and any such amounts will not be included in their unfunded liability.

The actuaries will determine the unfunded liability of those retirement systems, by employer, for the reduced normal and accrued liability contributions provided under this law. This unfunded liability will be paid by the employer in level annual payments over a period of 15 years beginning with the payments due in the fiscal year ended June 30, 2012 and will be adjusted by the rate of return on the actuarial value of assets. District contributions to PERS amounted to \$ 61,719 for fiscal year 2016.

Pension Liabilities Pension Expense, and Deferred Outflows of Resources and Deferred Inflows of Resources Related to Pensions

At June 30, 2016, the Charter School reported a liability of \$1,611,512 for its proportionate share of the net pension liability. The net pension liability was measured as of June 30, 2015 which was rolled forward to June 30, 2016. The District's proportion of the net pension liability was based on a projection of the Charter School's long-term share of contributions to the pension plan relative to the projected contributions of all participating members, actuarially determined. At June 30, 2015, the Charter School's proportion was \$1,756,888, which was a decrease of -0.00220485% from its proportion measured as of June 30, 2014.

For the fiscal year ended June 30, 2014, the District recognized pension expense of \$77,358. At June 30, 2015, the Charter School reported deferred outflows of resources and deferred related to pensions from the following sources.

	Deferred Outflows of Resources		Deferred Inflows of Resources	
Changes in Assumptions	1	173,063	\$	-
Changes in Proportion	1	171,264		350,227
Difference between Expected and Actual Experience		38,445		
Net Difference Between Projected and Actual				
Investment Earnings on Pension Plan Investments		-		25,910
	\$ 3	382,772	\$	376,137

Notes to the Financial Statements June 30, 2016

NOTE 7: PENSION PLANS (CONTINUED)

Pension Liabilities Pension Expense, and Deferred Outflows of Resources and Deferred Inflows of Resources Related to Pensions (Continued)

Amounts reported as deferred outflows of resources and deferred inflows resources (excluding employer specific amounts including changes in proportion) related to pensions will be recognized in pension expense as follows:

Fiscal Year Ending			
June 30,	Total		
2016	\$	33,788	
2017	\$	33,788	
2018	\$	33,788	
2019	\$	33,788	
2020		53,813	
Thereafter		22,043	
	\$	211,010	

Actuarial Assumptions

The total pension liability for the June 30, 2015 measurement date was determined by an actuarial valuation as of July 1, 2014 which was rolled forward to June 30, 2015. The total pension liability for the June 30, 2014 measurement date was determined by an actuarial valuations as of July 1, 2014. This actuarial valuations used the following actuarial assumptions, applied to all periods in the measurement.

Inflation Rate	3.04%
Salary Increases:	
2012-2021	2.15-4.40% based on age
Thereafter	3.15-5.40% based on age
Investment Rate of Return	7.90%

Mortality rates were based on the RP-2000 Combined Healthy Male and Female Tables (setback 1 year for females) with adjustments for mortality improvements from the base year of 2012 based on Projection Scale AA. The RP-2000 Disabled Mortality Tables (setback 3 years for males and setback 1 year for females) are used to value disabled retirees.

Notes to the Financial Statements June 30, 2016

NOTE 7: PENSION PLANS (CONTINUED)

Actuarial Assumptions (Continued)

The actuarial assumptions used in the July 1, 2014 valuation were based on the results of an actuarial experience study for the period July 1, 2008 to June 30, 2011. It is likely that future experience will not exactly conform to these assumptions. To the extent that actual experience deviates from these assumptions, the emerging liabilities may be higher or lower than anticipated. The more the experience deviates, the larger the impact on future financial statements.

Long Term Expected Rate of Return

In accordance with State statute, the long-term expected rate of return on pension plan investments is determined by the State Treasurer, after consultation with the Directors of the Division of Investments and Division of Pension and Benefits, the Board of Trustees and the actuaries. The long-term expected rate of return was determined using a building block method in which best-estimate ranges of expected future real rates of return (expected returns, net of pension plan investment expense and inflation) are developed for each major asset class. These ranges are combined to produce the long-term expected rate of return by weighting the expected future real rates of return by the target asset allocation percentage and by adding expected inflation. Best estimates of arithmetic real rates of return for each major asset class included in PERS' target asset allocation as of June 30, 2015 are summarized in the following table:

		Long Term
		Expected Real
	Target	Rate of
Asset Class	Allocation	Return
Cash	5.00%	1.04%
Core Bonds	1.75%	1.64%
Intermediate-Term Bonds	10.00%	1.79%
Mortgage	2.10%	1.62%
High Yield Bonds	2.00%	4.03%
Inflation-Indexed Bonds	1.50%	3.25%
Broad U.S. Equities	27.25%	8.52%
Developed Foregn Equities	12.00%	6.88%
Emerging Market Equities	6.40%	10.00%
Private Equity	9.25%	12.41%
Hedge Funds/Absolute Return	12.00%	4.72%
Real Estate (Property)	2.00%	6.83%
Commodities	1.00%	5.32%
Global Debt ex US	3.50%	-0.40%

Notes to the Financial Statements June 30, 2016

NOTE 7: PENSION PLANS (CONTINUED)

Discount Rate

The discount rate used to measure the total pension liability was 4.90% and 5.39% as of June 30, 2015 and June 30, 2014, respectively. This single blended discount rate was based on the long-term expected rate of return on pension plan investments of 7.9% and a municipal bond rate of 3.80 as of June 30, 2015. based on the Bond Buyer Go 20 Bond Municipal Bond Index which includes taxexempt general obligation municipal bonds with an average rating of AA/Aa or The projection of cash flows used to determine the discount rate higher. assumed that contributions from plan members will be made at the current member contribution rates and that contributions from employers will be made in relation to the last five years of actuarially determined contributions. Based on those assumptions, the pension plan's fiduciary net position was projected to be available to make projected future benefit payments of current plan members through 2033. Therefore, the long-term expected rate of return on pension plan investments was applied to projected benefit payments after that date in determining the total pension liability.

<u>Sensitivity of the Charter School's Proportionate Share of the Net Pension</u> <u>Liability to Changes in the Discount Rate</u>

The following presents the Charter School's proportionate share of the collective net pension liability as of June 30, 2015 calculated using the discount rate as disclosed below, as well as what the Charter School's proportionate share of the net pension liability would be if it were calculated using a discount rate that is 1-percentage-point lower or 1-percentage-point higher than the current rate:

Fiscal Year Ended June 30, 2015						
		1%		Current		1%
		Decrease	D	iscount Rate		Increase
		(3.90%)		(4.90%)		(5.90%)
Charter School's proportionate share of the Net						
Pension Liability	\$	2,002,912	\$	1,611,512	\$	1,283,365
Fiscal	Year End	ded June 30, 2014	4			
	1% Current 1%					
		Decrease	D	iscount Rate		Increase
		(4.39%)		(5.39%)		(6.39%)
CS / District's proportionate share of the Net						
Pension Liability	\$	1,690,899	\$	1,344,080	\$	1,052,841

Notes to the Financial Statements June 30, 2016

NOTE 7: PENSION PLANS (CONTINUED)

Pension Plan Fiduciary Net Position

Detailed information about the pension plan's fiduciary net position is available in the separately issued PERS financial statements.

A. <u>Teacher's Pension Annuity Fund (TPAF)</u>

Pension Description

The State of New Jersey, Teacher's Pension and Annuity Fund (TPAF), is a cost-sharing multiple-employer defined benefit pension plan with a special funding situation, by which the State of New Jersey (the State) is responsible fund 100% of the employer contributions, excluding any local employer early retirement incentive (ERI) contributions. The TPAF is administered by the State of New Jersey Division of Pensions and Benefits (the Division). For additional information about the TPAF, please refer to the Division's Comprehensive Annual Financial Report (CAFR) which be found can at www.state.nj.us/treasury/pensions/annrpts.shtml.

Benefit Provided

The vesting and benefit provision are set by N.J.S.A. 18A:66. TPAF provides retirement, death and disability benefits. All benefits vest after ten years of service, except for medical benefits, which vest after 25 years of service or under the disability provisions of TPAF. Members are always fully vested for their own contributions and, after three years of service credit, become vested of 2% of related interest earned on the contributions. In the case of death before retirement, member's beneficiaries are entitled to full interest credited to the member's accounts. The following represents the membership tiers for TPAF:

Tier	Descriptions
1	M Members who were enrolled prior to July 1, 2007
2	M Members who were eligible to enroll on or after July 1, 2007 and prior to November 2, 2008
3	M Members who were eligible to enroll on or after November 2, 2008, 2010 and prior to May 22, 2010
4	M Members who were eligible to enroll on or after May 22, 2010 and prior to June 28, 2011
5	M Members who were eligible to enroll on or after June 28, 2011

Service retirement benefits of 1/55th of final average salary for each year of service credit is available to Tiers 1 and 2 members upon reaching age 60 and to Tier 3 members upon reaching 62. Service retirement benefits of 1/60th of final average salary for each year of service credit is available to Tier 4 members upon reaching age 62 and to Tier 5 members upon 65. Early retirement benefits

Notes to the Financial Statements June 30, 2016

NOTE 7: PENSION PLANS (CONTINUED)

Benefit Provided (Continued)

are available to Tiers 1 and 2 members before reaching age 60, to Tiers 3 and 4 before age 62 with 25 or more years of service credit and Tier 5 with 30 more years of service credit before age 65. Benefits are reduced by a fraction of a percent for each month that a member retires prior to the age of which a member can receive full early retirement benefits in accordance with their respective tier. Deferred retirement is available to members who have at least 10 years of service credit and have not reached the service retirement age for the respective tier.

Contributions

The contribution policy for TPAF is set by N.J.S.A 18A:66 and requires contributions by active members and contributing members. State legislation has modified the amount that is contributed by the State. The State's pension contribution is based on an actuarially determined amount which included the employer portion of the normal cost and an amortization of the unfunded accrued liability. Funding for noncontributory group insurance benefits is based on actual claims paid. For Fiscal year 2015, the State's pension contribution was less than the actuarially determined amount.

Special Funding Situation

The Employer contributions for local participating employers are legally required to be funded by the State in accordance with N.J.S.A. 18:66-33. Therefore, these local participating employers are considered to be in a special funding situation as defined by GASB Statement No. 68 and the State is treated as a non-employer contributing entity. Since the local participating employers do not contribute directly to the plan (except for employer specific financed amounts), there is no net pension liability or deferred outflows or inflows to report in the financial statements of the local participating employers, such as the Charter School.

This note discloses the portion of the Charter School's total proportionate share of the net pension liability that is associated with the Charter School. During the fiscal years ended 2016, the State of New Jersey contributed \$13,384 to the TPAF for normal pension benefits on behalf of the Charter School, which is less than the contractually required contribution of \$66,454.

Pension Liabilities, Pension Expense, and Deferred Outflows of Resources and Deferred Inflows of Resources Related to Pensions

At June 30, 2016, the State's proportionate share of the net pension liability associated with the Charter School was \$7,815,358. The net pension liability was measured as of June 30, 2015, and the total pension liability used to calculate the net pension liability was determined by an actuarial valuation as of July 1, 2014 which was rolled forward to June 30, 2015.

Notes to the Financial Statements June 30, 2016

NOTE 7: PENSION PLANS (CONTINUED)

Pension Liabilities, Pension Expense, and Deferred Outflows of Resources and Deferred Inflows of Resources Related to Pensions (Continued)

The Charter School's proportion of the net pension liability was based on a projection of the Charter School's long-term share of contributions to the pension plan relative to the projected contributions of all participating members, actuarially determined. At June 30, 2015, Charter School's proportion was 0.0123652376%, which was a decrease of 0.00390379% from its proportion measured as of June 30, 2014.

Total	\$ 7,815,358
State's Proportionate Share of the Net Pension Liability Associated with the District	 7,815,358
District's Proportionate Share of the Net Pension Liability	\$ -

For the fiscal year ended June 30, 2015, the State recognized pension expense on behalf of the Charter School in the amount of \$77,358 and the Charter School recognized pension expense and revenue for that same amount in the fiscal year ended June 30, 2016 financial statements.

The State reported collective deferred outflows of resources and deferred inflows of resources related to pensions from the following sources:

	Deferred Outflows of Resources	Deferred Inflows of Resources
Changes in Assumptions	\$ 7,200,153,386	\$-
Difference Between Expected and Actual Experience	321,224,871	19,039,817
Net Difference Between Projected and Actual Investment Earnings on Pension Plan Investments		535,359,188
Changes in proportion and differences between employer contributions & proportionate sh of contrib	117,933,318	117,933,318
	\$ 7,639,311,575	\$ 672,332,323

The \$7,639,311,575 reported as deferred outflows of resources related to pensions resulting from changes in assumptions will be amortized over a period of 8.5 years. The \$672,332,323 reported as a deferred inflow of resources resulting from the difference between projected and actual.

Notes to the Financial Statements June 30, 2016

NOTE 7: PENSION PLANS (CONTINUED)

Pension Liabilities, Pension Expense, and Deferred Outflows of Resources and Deferred Inflows of Resources Related to Pensions (Continued)

Fiscal Year	
Ending June 30,	Total
2016	\$ 818,433,596
2017	818,433,596
2018	818,433,596
2019	1,253,742,742
2020	1,061,100,680
Thereafter	2,196,835,040

Actuarial Assumptions

The total pension liability for the June 30, 2015 measurement date was determined by an actuarial valuation as of July 1, 2014 which was rolled forward to June 30, 2015. This actuarial valuation used the following actuarial assumptions, applied to all periods in the measurement.

Inflation Rate	2.50%
Salary Increases:	
2012-2021	Varies based on experience
Thereafter	Varies based on experience
Investment Rate of Return	7.90%

Mortality rates were based on the RP-2000 Health Annuitant Mortality Tables for Males or Females, as appropriate, with adjustments for mortality improvements based on Scale AA. Pre-retirement mortality improvements for active members are projected using Scale AA from the base year of 200 until the valuation date plus 15 years to account for future mortality improvement. Post-retirement mortality improvements for non-disabled annuitants are projected using Scale AA from the base year of 2003 for females until the valuation date plus 7 years to account for future mortality improvement.

The actuarial assumptions used in the July 1, 2014 valuation were based on the results of an actuarial experience study for the period July 1, 2009 to June 30, 2012.

Notes to the Financial Statements June 30, 2016

NOTE 7: PENSION PLANS (CONTINUED)

Long Term Expected Rate of Return

In accordance with State statute, the long-term expected rate of return on plan investments (7.90% at June 30, 2015) is determined by the State Treasurer, after consultation with the Directors of the Division of Investments and Division of Pension and Benefits, the Board of Trustees and the actuaries. The long-term expected rate of return was determined using a building block method in which best-estimate ranges of expected future real rates of return (expected returns, net of pension plan investment expense and inflation) are developed for each major asset class. These ranges are combined to produce the long-term expected rate of return by weighting the expected future real rates of return by the target asset allocation percentage and by adding expected inflation. Best estimates of arithmetic real rates of return for each major asset class included in TPAF' target asset allocation as of June 30, 2015 is summarized in the following table:

Asset Class	Target Allocation	Long-Term Expected Real Rate of Return
US Cash	5.00%	0.53%
US Government Bonds	1.75%	1.39%
US Credit Bonds	13.50%	2.72%
US Mortgages	2.10%	2.54%
US Inflation-Indexed Bonds	1.50%	1.47%
US High Yield Bonds	2.00%	4.57%
U.S. Equity Markets	27.25%	5.63%
Foreign Developed Equity	12.00%	6.22%
Emerging Market Equities	6.40%	8.46%
Private Real Estate Property	4.25%	3.97%
Timber	1.00%	4.09%
Farmland	1.00%	4.61%
Private Equity	9.25%	9.15%
Commodities	1.00%	3.58%
Hedge Funds- Multi Strategy	4.00%	4.59%
Hedge Funds- Equity Hedge	4.00%	5.68%
Hedge Funds- Distressed	4.00%	4.30%

Notes to the Financial Statements June 30, 2016

NOTE 7: PENSION PLANS (CONTINUED)

Discount Rate – TPAF

The discount rate used to measure the total pension liability was 4.13% and 4.68% as of June 30, 2015 and June 30, 2014, respectively. This single blended discount rate was based on the long-term expected rate of return on pension plan investments of 7.90% and a municipal bond rate of 3.80 as of June 30, 2015, based on the Bond Buyer Go 20 Bond Municipal Bond Index which includes tax-exempt general obligation municipal bonds with an average rating of AA/Aa or higher. The projection of cash flows used to determine the discount rate assumed that contributions from plan members will be made at the current member contribution rates and that contributions from employers will be made based upon the average of the last five years. Based on those assumptions, the pension plan's fiduciary net position was projected to be available to make projected future benefit payments of current plan members through 2027. Therefore, the long-term expected rate of return on plan investments was applied to projected benefit payments through 2027, and the municipal bond rate was applied in determining the total pension liability.

<u>Sensitivity of the Charter School's Proportionate Share of the Net Pension</u> <u>Liability to Changes in the Discount Rate</u>

The following presents the net pension liability of the State as of June 30, 2015 calculated using the discount rate as disclosed above, as well as what the State's net pension liability would be if it were calculated using a discount rate that is 1-percentage-point lower or 1-percentage-point higher than the current rate:

Fisca	l Year E	Ended June 30, 20	15			
	1%		Current		1%	
	Decrease		Discount Rate		Increase	
	(3.13%)		(4.13%)		(5.13%)	
CS / District's proportionate share of the Net						
Pension Liability	\$	9,343,163	\$	7,859,081	\$	6,585,059
Fisca	l Year E	nded June 30, 20	14			
	1% Decrease		Current Discount Rate		1% Increase	
	(3.68%)		(4.68%)		(5.68%)	
CS / District's proportionate share of the Net						
Pension Liability	\$	8,003,151	\$	6,654,114	\$	5,532,068

Notes to the Financial Statements June 30, 2016

NOTE 7: <u>PENSION PLANS (CONTINUED)</u>

Pension Plan Fiduciary Net Position – TPAF

Detailed information about the TPAF's fiduciary net position is available in the separately issued TPAF financial statements.

C. Defined Contribution Retirement Program (DCRP)

Prudential Financial jointly administers the DCRP investments with the NJ Division of Pensions and Benefits. If an employee is ineligible to enroll in the PERS or TPAF, the employee may be eligible to enroll in the DCRP. DCRP provides eligible members with a tax-sheltered, defined contribution retirement benefit, along with life insurance and disability coverage. Vesting is immediate upon enrollment for members of the DCRP.

The State of New Jersey, Department of the Treasury, Division of Pensions and Benefits, issues publicly available financial reports that include the financial statements and required supplementary information of the DCRP. The financial reports may be obtained by writing to the State of New Jersey, Department of the Treasury, Division of Pensions and Benefits, PO Box 295, Trenton, New Jersey 08625-0295.

The contribution policy is set by the New Jersey Statutes and, in most retirement systems, contributions are required by active members and contributing employers. Plan member and employer contributions may be amended by the State of New Jersey regulation. Employers are required to contribute at an actuarially determined rate. Employee contributions are based on percentages of 5.50% for DCRP of employees' annual compensation, as defined. The expanded under the provisions of Chapter 89, P.L. 2008. Employee contributions for DCRP are matched by a 3% employer contribution.

The actuarially determined employer contribution includes funding for cost-ofliving adjustments and noncontributory death benefits, and post-retirement medical premiums.

For DCRP, the Charter School recognized pension expense of \$1,511 or the fiscal year ended June 30, 2016. Employee contributions to DCRP amounted to \$824 for the fiscal year ended June 30, 2016.

Notes to the Financial Statements June 30, 2016

NOTE 8: POST-RETIREMENT BENEFITS

P.L. 1987, c.384 and P.L. 1990, c.6 required Teachers' Pensions and Annuity Fund (TPAF) and the Public Employees' Retirement System (PERS), respectively, to fund post-retirement medical benefits for those state employees who retire after accumulating 25 years of credited service or on a disability retirement. P.L. 2007, c.103 amended the law to eliminate the funding of post-retirement medical benefits through the TPAF and PERS. It created separate funds outside of the pension plans for the funding and payment of post-retirement medical benefits for retired state employees and retired educational employees. As of June 30, 2015 there were 107,314 retirees receiving post-retirement medical benefits, and the State contributed \$1.25 billion on their behalf. The cost of these benefits is funded through contributions by the state in accordance with P.L. 1994, c.62. Funding of post-retirement medical premiums changed from a pre-funding basis to a pay-as-you-go basis beginning in Fiscal Year 1994.

The state is also responsible for the cost attributable to P.L. 1992 c.126, which provides free health benefits to members of PERS and the Alternate Benefit Program who retired from a board of education or county college with 25 years of service. The State paid \$214.1 million toward Chapter 126 benefits for 19,056 eligible retired members in Fiscal Year 2015.

NOTE 9: RISK MANAGEMENT

The Charter School is exposed to various risks of loss related to torts; theft of, damage to, and destruction of assets; errors and omissions; injuries to employees; and natural disasters.

Property and Liability Insurance

The Charter School maintains commercial insurance coverage for property, liability, student accident, and surety bonds. A complete schedule of insurance coverage can be found in the Statistical Section of this Comprehensive Annual Financial Report.

NOTE 10: FUND BALANCE APPROPRIATED

General Fund

Of the \$1,130,110 fund balance total in General Fund at June 30, 2016, \$1,129,623 is unreserved and undesignated.

Notes to the Financial Statements June 30, 2016

NOTE 11: SUBSEQUENT EVENTS

The attorneys for Central Jersey College Prep Charter School advise that on July 21, 2016, the Charter School entered into a lease for a new school location with 101 Mettlers Road LLC. Under the lease, the Landlord is obligated to submit designs for tenant approval, obtain necessary government approvals, and build out space, and the Charter School would have certain termination rights. There are several issues, however, with the Charter School's current landlord, which are in dispute, and the Charter School is attempting to reach a compromise and resolution with their current landlord.

REQUIRED SUPPLEMENTARY INFORMATION – PART II

SECTION C – BUDGETARY COMPARISON SCHEDULES

C-1 Sheet 1

CENTRAL JERSEY COLLEGE PREP CHARTER SCHOOL General Fund Budgetary Comparison Schedule Fiscal Year Ended June 30, 2016

	 Original Budget	 Budget Transfers	Final Budget	 Actual	ariance I to Actual
REVENUES:					
Local Levy Budget:					
Local Tax Levy	\$ 3,950,035	\$ (323,981)	\$ 3,626,054	\$ 3,712,643	\$ 86,589
Total Local Levy	 3,950,035	 (323,981)	 3,626,054	 3,712,643	 86,589
Categorical Aid:					
Equalization Aid	1,544,849	(282,452)	1,262,397	1,265,474	3,077
Special Education Categorical Aid	180,771	(61,495)	119,276	112,680	(6,596)
Security Aid	92,209	(29,384)	62,825	63,029	204
Other State Aid	 308,674	 	 308,674	 291,367	 (17,307)
Total Categorical Aid	 2,126,503	 (373,331)	 1,753,172	 1,732,550	 (20,622)
Revenues From Other Sources:					
Interest Income					
Miscellaneous Revenue				39,625	39,625
On-Behalf TPAF Pension Contributions/Medical Benefits				260,377	260,377
(Non-Budgeted)					
Reimbursed TPAF Social Security					
Contributions (Non-Budgeted)	 	 	 	 176,171	 176,171
Total Revenues From Other Sources	 -	 -	 -	 476,173	 476,173
Total Revenues	 6,076,538	 (697,312)	 5,379,226	 5,921,366	 542,140
EXPENDITURES:					
Instruction:					
Salaries of Teachers	1,877,750	211,786	2,089,536	2,089,536	-
Other Salaries for Instruction	148,128	(52,360)	95,768	95,768	-
Purchased Prof/Tech Services	131,750	(58,475)	73,275	73,275	-
Other Purchased Services	35,492	(10,991)	24,501	24,501	-
General Supplies	131,375	(45,438)	85,937	85,823	114
Textbooks	70,000	9,740	79,740	79,710	30
Miscellaneous	 40,900	 2,609	 43,509	 43,484	 25
Total Instruction	 2,435,395	 56,871	 2,492,266	 2,492,097	 169
Administration:					
Salaries - General Administration	343,100	4,102	347,202	347,202	-
Salaries of Secretarial/Clerical Assistants	126,380	(15,423)	110,957	110,957	-
Total Benefits Cost	693,296	41,173	734,469	734,469	-
Purchases Prof/Tech Services	65,000	(32,938)	32,062	32,062	-
Other Purchased Services	5,000	356	5,356	5,356	-
Communications/Telephone	37,520	(19,771)	17,749	17,749	-
Supplies and Materials	39,000	(18,465)	20,535	20,535	-
Miscellaneous Expenses	 13,500	 10,907	 24,407	 24,407	 -
Total Administration	 1,322,796	 (30,059)	 1,292,737	 1,292,737	 -

C-1 Sheet 2

CENTRAL JERSEY COLLEGE PREP CHARTER SCHOOL

General Fund Budgetary Comparison Schedule

Fiscal `	Year	Ended	June	30,	2016	
----------	------	-------	------	-----	------	--

	Original Budget	Budget Transfers	Final Budget	Actual	Variance Final to Actual
(Continued from Prior Page)					
Support Services:	500.054	10.057	004.000	004.000	¢
Salaries Purchased Prof/Ed Services	583,951	40,057	624,008	624,008	\$-
Purchased Prof/Tech Services	180,000 10,000	(53,443) (314)	126,557 9,686	126,557 9,686	-
Rental of Land and Buildings	850,000	(254,992)	595,008	595,008	
Other Purchased Services	157,500	(38,594)	118,906	118,906	-
Transportation-Other Than To/From School	35,000	2,381	37,381	37,381	-
Insurance for Property, Liability and Fidelty	47,900	(17,436)	30,464	30,464	-
Supplies and Materials	118,500	(73,731)	44,769	44,769	-
Energy Costs (Heat and Electricity)	140,000	(35,469)	104,531	104,531	-
Miscellaneous Expenses	16,000	(908)	15,092	15,092	
Total Support Services	2,138,851	(432,449)	1,706,402	1,706,402	
Capital Outlay:					
Non-Instructional Equipment	25,000	50,600	75,600	75,600	-
Miscellaneous Expenses	180,000	(115,796)	64,204	64,204	
Total Capital Outlay	205,000	(65,196)	139,804	139,804	
Reimbursed TPAF Pension Contributions Reimbursed TPAF Social Security				260,377	(260,377)
Contributions (Non-Budgeted)			-	176,171	(176,171)
Total Expenditures	6,102,042	(470,833)	5,631,209	6,067,588	(436,379)
Excess (Deficiency) of Revenues Over (Under) Expenditures	(25,504)	(226,479)	(251,983)	(146,222)	105,761
	(23,304)	(220,473)	(201,900)	(140,222)	105,701
OTHER FINANCING SOURCES (USES):					
Transfer to Cover Deficit				(5,572)	(5,572)
Total Other Financing Sources (Uses)		<u> </u>		(5,572)	(5,572)
Excess (Deficiency) of Revenues and Other					
Financing Sources Over (Under) Expenditures and Other Financing Uses	(25,504)	(226,479)	(251,983)	(151,794)	100,189
FUND BALANCE, JULY 1	1,281,905		1,281,905	1,281,905	
FUND BALANCE, JUNE 30	\$ 1,256,401	\$ (226,479)	\$ 1,029,922	\$ 1,130,111	\$ 100,189
Recapitulation of Excess (Deficiency) of Revenues					
Over (Under) Expenditures					
Budgeted Fund Balance	\$ 1,256,401	\$ (226,479)	\$ 1,029,922	\$ 1,130,111	\$ 100,189
Total	\$ 1,256,401	\$ (226,479)	\$ 1,029,922	\$ 1,130,111	\$ 100,189

Special Revenue Fund Budgetary Comparison Schedule For the Fiscal Year Ended June 30, 2016

	Original Budget	Budget Transfers	Final Budget	Actual	Variance Final to Actual
REVENUE SOURCES: Local	\$ -	\$ -	\$-	\$ -	\$-
Federal	357,117	÷	357,117	357,117	<u> </u>
Total Revenues	357,117		357,117	357,117	
EXPENDITURES:					
Instruction:					
Salaries	168,178		168,178	168,178	-
General Supplies	98,871		98,871	98,871	-
Total Instruction	270,481		270,481	270,481	
Support Services:					
Personal Services - Employee Benefits	24,843		24,843	24,843	-
Purchased Technical Services	9,000		9,000	9,000	-
Other Purchased Services	10,422		10,422	10,422	-
Supplies and Materials	42,371		42,371	42,371	<u> </u>
Total Support Services	86,636	-	86,636	86,636	
Total Expenditures	357,117		357,117	357,117	
Excess (Deficiency) of Revenues Over (Under)					
Expenditures	\$-	\$-	\$-	\$-	\$-

NOTES TO THE REQUIRED SUPPLEMENTARY INFORMATION

Required Supplementary Information Budgetary Comparison Schedule Note to RSI Fiscal Year Ended June 30, 2016

Note A - Explanation of Differences between Budgetary Inflows and Outflows and GAAP Revenues and Expenditures

		General Fund		Special Revenue Fund
Sources/Inflows of Resources Actual amounts (budgetary) "revenues" from the	[C-1]	\$ 5,921,366	[C-2]	\$ 357,117
budgetary comparison schedules Difference - Budget to GAAP Grant accounting budgetary basis differs from GAAP in that encumbrances are recognized as expenditures, and the related revenue is recognized				<u> </u>
Total revenues as reports on the statement of revenues, expenditures and changes in fund balance - governmental funds.	[B-2]	\$ 5,921,366	[B-2]	\$ 357,117
Uses/Outflows of resources Actual amounts (budgetary basis) "total outflows" from the budgetary comparison schedule	[C-1]	\$ 6,073,160	[C-2]	\$ 357,117
Differences - Budget to GAAP: Encumbrances for supplies and equipment ordered but not received are reported in the year the order is placed for budgetary purposes, but in the year the supplies are received for financial accounting purposes.				<u> </u>
Total expenditures as reported on the statement of revenues, expenditures and changes in fund balances - governmental funds.	[B-2]	\$ 6,073,160	[B-2]	\$ 357,117

REQUIRED SUPPLEMENTARY INFORMATION – PART III

SCHEDULE L - SCHEDULES RELATED TO ACCOUNTING AND REPORTING FOR PENSIONS (GASB 68)

CENTRAL JERSEY COLLEGE PREP CHARTER SCHOOL REQUIRED SUPPLEMENTARY INFORMATION SCHEDULES SCHEDULE OF THE CHARTER SCHOOL'S PROPORTIONATE SHARE OF THE NET PENSION LIABILITY PUBLIC EMPLOYEES RETIREMENT SYSTEM LAST 3 FISCAL YEARS UNAUDITED

	Fi	scal Y	ear Ending June 3	0,		
	 2014		2015	_	2016	
Charter School's proportion of the net pension liability	0.00808396%		0.00938372%		0.00717887%	
Charter School's proportionate share of the net pension liability	\$ 1,545,006	\$	1,756,888	\$	1,611,512	
Charter School's covered employees payroll	\$ 566,695	\$	512,625	\$	498,947	
Charter School's proportionate share of the net pension liability as a percentage of it's covered employee payroll	273%		343%		323%	
Plan fiduciary net position as a percentage of the total pension liability	48.72%		52.08%		47.93%	

CENTRAL JERSEY COLLEGE PREP CHARTER SCHOOL REQUIRED SUPPLEMENTARY INFORMATION SCHEDULES SCHEDULE OF THE CHARTER SCHOOL CONTRIBUTIONS PUBLIC EMPLOYEES RETIREMENT SYSTEM LAST 3 FISCAL YEARS UNAUDITED

	Fiscal Year Ending June 30,						
	2014		2015	2016			
Contractually required contribution	\$ 60,911	\$	77,358	\$	61,719		
Contributions in relation to the contractually required contribution	 (67,825)		(77,358)		(61,719)		
Contribution deficiency/(excess)	\$ (6,914)	\$	-	\$	-		
Charter School's covered employee payroll	\$ 566,695	\$	512,625	\$	498,947		
Contributions as a percentage of covered employee payroll	10.75%		15.09%		12.37%		

77

L-2

CENTRAL JERSEY COLLEGE PREP CHARTER SCHOOL REQUIRED SUPPLEMENTARY INFORMATION SCHEDULES SCHEDULE OF THE CHARTER SCHOOL'S PROPORTIONATE SHARE OF THE NET PENSION LIABILITY TEACHER'S PENSION AND ANNUITY FUND LAST 3 FISCAL YEARS UNAUDITED

			Fiscal	Year Ending Ju	ne 30,	
	2014			2015	2016	
State's proportion of the net pension liability attributable of the Charter School	0.0145	759092%	0.016	2690313%	0.012	3652376%
State's proportionate share of the net pension liability attributable to the Charter School	\$	7,366,550	\$	8,695,268	\$	7,815,358
CS / District's covered employees payroll	\$	1,304,103	\$	1,618,482	\$	2,162,651
Charter School's proportionate share of the net pension liability as a percentage of it's covered employee payroll		564.87%		537.25%		361.38%
Plan fiduciary net position as a p ercentage of the total pension liability		33.76%		33.64%		28.71%

Note: This schedule does not contain ten years of information as GASB No. 68 was implemented during the fiscal year ended June 30, 2015.

NOTES TO REQUIRED SUPPLEMENTARY INFORMATION III

CENTRAL JERSEY COLLEGE PREP CHARTER SCHOOL NOTES TO REQUIRED SUPPLEMENTARY INFORMATION PUBLIC EMPLOYEES RETIREMENT SYSTEM FOR FISCAL YEAR ENDED JUNE 30, 2016

A. Benefit Changes

There were none.

B. Changes in Assumptions

The discount rate changed from 5.39% as of June 30, 2015 to 4.90% as of June 30, 2016 in accordance with Paragraph 44 of GASB Statement No. 67.

CENTRAL JERSEY COLLEGE PREP CHARTER SCHOOL NOTES TO REQUIRED SUPPLEMENTARY INFORMATION TEACHER'S PENSION AND ANNUITY FUND FOR FISCAL YEAR ENDED JUNE 30, 2016

A. Benefit Changes

There were none.

B. Changes in Assumptions

The discount rate changed from 4.68% as of June 30, 2015 to 4.13% as of June 30, 2016 in accordance with Paragraph 44 of GASB Statement No. 67.

OTHER SUPPLEMENTARY INFORMATION

SECTION E – SPECIAL REVENUE FUND DETAIL STATEMENTS

Special revenue funds are used to account for the proceeds of specific revenue sources (other than expendable trusts or major capital projects) that are legally restricted to expenditures for specific purposes.

	NCLB Title I	I.D.E.A. Part B	NCLB Title II Part A	<u></u>	с	Charter Expansion Competitive Grant	Grand Total
REVENUE SOURCES: Federal	123,839	73,395	\$ 417	\$ 8'7	9,466 \$	150,000	357,117
Total Revenues	123,839	73,395	417	6'7	9,466	150,000	357,117
E X PENDITURES: Instruction: Salaries General Supplies	109,928 1,600	58,250		َى م	5,741	91,530	168,178 98,871
Total Instruction	111,528	58,250		5,7	5,741	94,962	270,481
Support Services: Personal Services - Employee Benefits Other Purchased Services Supplies and Materials	9,698 2,613	15,145	417	Ϋ́	3,725	7,392 38,646	24,843 10,422 42,371
Total Support Services	12,311	15,145	417	3,7	3,725	55,038	86,636
Total Expenditures	123,839	73,395	417	6,6	9,466	150,000	357,117
Total Outflows	123,839	73,395	417	9,4	9,466	150,000	357,117
Excess (Deficiency) of Revenues Over (Under) Expenditures	۰ ب	۰ ب	۰ ب	θ	ŝ	,	۰ ب

Ц Т

SECTION G – PROPRIETARY FUNDS DETAIL STATEMENTS

Proprietary funds are used to account for operations that are financed and operated in a manner similar to private business enterprises – where the intent of the Charter School's board is that the costs of providing goods or services be financed through user charges.

Food Services Fund – This fund provides for the operation of food services for the Charter School.

THIS SECTION HAS ALREADY BEEN INCLUDED IN STATEMENTS B-4, B-5, AND B-6.

SECTION H – FIDUCIARY FUND DETAIL STATEMENTS

Fiduciary funds are used to account for funds received by the Charter School for a specific purpose.

As of June 30, 2016, there is no non-expendable trust fund utilized by the Charter School.

Agency funds are used to account for assets held by the Charter School as an agent for individuals, private organizations, other governments and/or other funds.

Payroll Agency Fund – This agency fund is used to account for the payroll transactions of the Charter School.

Fiduciary Funds Combining Statement of Fiduciary Net Position June 30, 2016

		Trust				Agency		
	Com	ployment pensation surance	Payroll Agency	F	Net Payroll	A (Health enefits)	Student activities	 Total Agency Fund
ASSETS: Cash and Cash Equivalents	\$	2,282	\$ 2,955	\$	8,678	\$ 15,000	\$ 10,905	\$ 37,538
Total Assets		2,282	\$ 2,955	\$	8,678	\$ 15,000	\$ 10,905	\$ 37,538
LIABILITIES: Interfund Accounts Payable Accounts Payable Due to Student Groups			\$ 2,955	\$	8,678	\$ 15,000	\$ - 10,905	\$ 26,633 - 10,905
Total Liabilities		-	\$ 2,955	\$	8,678	\$ 15,000	\$ 10,905	\$ 37,538
NET POSITION: Held in Trust for Claims		2,282						
Total Net Position	\$	2,282						

Fiduciary Funds Statement of Changes in Fiduciary Net Position For the Fiscal Year Ended June 30, 2016

	Comp	oloyment ensation irance
ADDITIONS: Employee Contributions Board Contributions	\$	7,674 13,995
Total Additions		21,669
DEDUCTIONS: Payment of Claims Miscellaneous Expenses		19,136 -
Total Deductions		19,136
CHANGE IN NET POSITION		2,533
NET POSITION - BEGINNING OF THE YEAR		(251)
NET POSITION - END OF THE YEAR	\$	2,282

Fiduciary Funds Student Activity Agency Fund Schedule of Receipts and Disbursements For the Fiscal Year Ended June 30, 2016

	alance 1, 2015	Cash eceipts	Disb	Cash ursements	Balance e 30, 2016
School Activities	\$ 12,009	\$ 58,777	\$	59,881	\$ 10,905
Total	\$ 12,009	\$ 58,777	\$	59,881	\$ 10,905

Fiduciary Funds Payroll Agency Fund Schedule of Receipts and Disbursements For the Fiscal Year Ended June 30, 2016

	 alance 1, 2015	Cash Additions	Cash Deletions	_	alance 30, 2016
LIABILITIES: Interfund Accounts Payable Payroll Deductions and Withholdings	\$ 1,700 -	\$ 1,255 1,369,810	\$ - 1,369,810	\$	2,955 -
Total Liabilities	\$ 1,700	\$ 1,371,065	\$ 1,369,810	\$	2,955

STATISTICAL SECTION (UNAUDITED)

Central Jersey College Prep Charter School has been in operation for ten (10) years. GASB requires that ten years of statistical data be presented. Statistical data for ten (10) years is available and is presented.

Central Jersey College Prep Charter School Statistical Section Introduction to the Statistical Section

Contents

Financial Trends

These schedules contain trend information to help the reader understand how the charter school's financial performance and well-being have changed over time.

Revenue Capacity (Not Applicable to Charter School)

These schedules contain information to help the reader assess the Charter School's most significant local revenue source, the property tax.

Debt Capacity

These schedules present information to help the reader assess the affordability of the charter school's current levels of outstanding debt and the charter school's ability to issue additional debt in the future.

Demographic and Economic Information

These schedules offer demographic and economic indicators to help the reader understand the environment within which the charter school's financial activities take place.

Operating Information

These schedules contain service and infrastructure data to help the reader understand how the information in the charter school's financial report relates to the services the charter school provides and the activities it performs.

Sources: Unless otherwise noted, the information in these schedules is derived from the comprehensive annual financial reports (CAFR) for the relevant year. The charter school implemented GASB Statement 34 in the fiscal year ending June 30, 2007; schedules presenting charter school-wide information include information beginning that year.

FINANCIAL TRENDS

CENTRAL JERSEY COLLEGE PREP CHARTER SCHOOL Net Position by Component Last Ten Fiscal Years (accrual basis of accounting) Unaudited

				1	Fisc	al Year Endin	g Ju	ne 30,				
	 2016	 2015	 2014	 2013		2012		2011	 2010	 2009	 2008	 2007
Governmental Activities Net Investment in Capital Assets	\$ 225,540 487	\$ 244,335	\$ 263,130	\$ 281,925	\$	300,720	\$	319,515	\$ 338,310	\$ 357,105	\$ -	\$ -
Restricted Unrestricted	(700,334)	6,516 (321,158)	- 1,500,168	21,924 1,280,002		15,881 1,080,532		34 407,963	- 453,648	- 405,104	5,132 370,522	- 251,110
Total Governmental Activities Net Assets/Position	\$ (474,307)	\$ (70,307)	\$ 1,763,298	\$ 1,583,851	\$	1,397,133	\$	727,512	\$ 791,958	\$ 762,209	\$ 375,654	\$ 251,110
Business-Type Activities Unrestricted	\$ 5,676	\$ 24,128	\$ 55,567	\$ 52,660		54,364		38,374	 19,091	 10,908	 -	 1,891
Total Business-Type Activities Net Assets/Position	\$ 5,676	\$ 24,128	\$ 55,567	\$ 52,660	\$	54,364	\$	38,374	\$ 19,091	\$ 10,908	\$ -	\$ 1,891
Charter School-wide												
Net Investment in Capital Assets	\$ 225,540	\$ 244,335	\$ 263,130	\$ 281,925	\$	300,720	\$	319,515	\$ 338,310	\$ 357,105	\$ -	\$ -
Restricted Unrestricted	487 (694,658)	6,516 (297,030)	- 1,555,735	21,924 1,332,662		15,881 1,134,896		34 446,337	- 472,739	- 416,012	5,132 370,522	- 253,001
Total Charter School Net Position	\$ (468,631)	\$ (46,179)	\$ 1,818,865	\$ 1,636,511	\$	1,451,497	\$	765,886	\$ 811,049	\$ 773,117	\$ 375,654	\$ 253,001

Source: Comprehensive Annual Financial Report

J-1

CENTRAL JERSEY COLLEGE PREP CHARTER SCHOOL Changes in Net Position Last Ten Fiscal Years (accrual basis of accounting) Unaudited

										Fiscal Year Er	ndinc	a June 30.								
		2016		2015		2014		2013		2012		2011	20	10		2009		2008		2007
Expenses																				
Governmental Activities:																				
Instruction	\$	3,544,643	\$	2,719,283	\$	2,468,847	\$	2,424,995	\$	2,213,633	\$	2,290,776 \$	2,	286,293	\$	1,553,992	\$	1,388,866	\$	936,030
Administration		956,350		579,386		516,587		522,230		408,978		545,015		611,319)	896,964		631,857		336,729
Support Services		2,022,891		1,678,080		1,355,425		1,328,992		1,349,441		1,179,895	1,	282,715		1,045,587		882,451		640,658
Capital Outlay		139,804		138,994		-		6,003		-		-		-		-		6,996		15,845
Unallocated	_	18,795	_	18,795		18,795	_	18,795		18,795	_	18,795		18,795	<u> </u>	18,795		-		-
Total Governmental Activites Expenses		6,682,483		5,134,538		4,359,654		4,301,015		3,990,847		4,034,481	4,	199,122	<u> </u>	3,515,338		2,910,170		1,929,262
Business-Type Activities:																				
Food Service, School Store & After Care		215,052		201,691		177,057		173,851		177,325		143,701		134,123		104,203		85,387		53,980
Total Business-Type Activites Expenses		215.052		201,691		177,057		173.851		177.325		143,701		134,123		104,203		85,387		53,980
Total Charter School Expenses	\$	6,897,535	\$	5,336,229	\$	4,536,711	\$	4,474,866	\$	4,168,172	\$	4,178,182 \$		333,245		3,619,541	\$	2,995,557	\$	1,983,242
Program Revenues																				
Governmental Activities:																				
Operating Grants and Contributions	\$	112,680	\$	80,548	\$	85,046	\$	94,358		84,934		103,579		107,297		116,704		100,887		78,081
Total Governmental Activites Expenses		112,680		80,548		85,046		94,358		84,934		103,579		107,297		116,704	·	100,887		78,081
Business-Type Activities:																				
Charges for Services		111,720		89,100		97,048		99,384		92,479		63,204		59,407		48,750		26,175		10,182
Operating Grants and Contributions		84,881		85,014		88,410		89,441		100,837		89,001		82,899)	66,361		46,990		27,460
Total Business-Type Activites Expenses		196,601		174,114		185,458		188,825		193,316		152,205		142,306	;	115,111		73,165		37,642
Total Charter School Program Revenues	\$	309,281	\$	254,662	\$	270,504	\$	283,183	\$	278,250	\$	255,784 \$		249,603	\$	231,815	\$	174,052	\$	115,723
Net (Expense)/Revenue																				
Governmental Activities	\$	(6,569,803)	\$	(5,053,990)	\$	(4,274,608)	\$	(4,206,657)	\$	(3,905,913)	\$	(3,930,902) \$	(4	091,825) \$	(3,398,634)	\$	(2,809,283)	\$	(1,851,181)
Business-Type Activities	Ψ	(18,451)	Ψ	(0,000,000) (27,577)	Ψ	8,401	Ψ	14,974	Ψ	15,991	Ψ	8,504	(-,	8,183		10,908	Ψ	(12,222)	Ψ	(16,338)
Total Charter School-wide Net Expense	\$	(6,588,254)	\$	(5,081,567)	\$	(4,266,207)	\$	(4,191,683)	\$	(3,889,922)	\$	(3,922,398) \$	(4,	083,642		(3,387,726)	\$	(2,821,505)	\$	(1,867,519)
			_								_				<u> </u>					
General Revenues and Other Changes in N Governmental Activities:	let As	sets/Position																		
	\$	3,712,643	\$	2,657,105	¢	2,464,865	\$	2,214,337	\$	2,031,345	\$	1,651,016 \$		584,079	r e	1,596,248	\$	1,326,278	\$	925,472
General Purposes Federal and State Aid Not Restricted	¢	2,413,535	Э	2,657,105	\$	2,464,865	Э		Þ		Ф	2,209,014		584,079 521,162		2,180,865	Ф	1,326,278	Ф	925,472
Investment Earnings		2,413,535		2,133,091		1,905,300		2,142,522 6		2,542,537		2,209,014	Ζ,	368 368		2,160,665		1,577,299		1,000,772
Miscellaneous Income		-		-				-		-						- 8,076				-
Total Governmental Activities		39,625 6,165,803		26,136 4,816,932		3,829 4,454,055		14,586 4,371,451		1,652 4,575,534		6,418 3,866,456	4	15,965 121,574		3,785,189	·	13,859		70,350
Total Governmental Activities		0,100,000		4,010,932		4,454,055		4,371,431		4,575,554		3,000,400	4,	121,074	<u> </u>	3,765,169		2,933,027		2,102,291
Business-Type Activities:																				
Miscellaneous Income		-		-		-		1,415		-		-		-		-		-		-
Transfers	\$	-		-		-	\$	-		-		10,779		-		-		10,331		18,229
Total Business-Type Activities	_	-	_	-		-	_	1,415		-	_	10,779		-		-		10,331		18,229
Total Charter School-wide	\$	6,165,803	\$	4,816,932	\$	4,454,055	\$	4,372,866	\$	4,575,534	\$	3,877,235 \$	4,	121,574	\$	3,785,189	\$	2,944,158	\$	2,120,520
Change in Net Assets/Position																				
Governmental Activities	\$	(404,000)	\$	(237,058)	\$	179.447	\$	164,794	\$	669,621	\$	(64,446) \$		29,749	\$	386,555	\$	124,544	\$	251,110
Business-Type Activities	Ψ	(18,451)	Ψ	(237,030)	Ψ	8,401	Ψ	16,389	Ψ	15,991	Ψ	19,283		8.183		10.908	Ψ	(1,891)	Ψ	1,891
Total Charter School	\$	(422,451)	\$	(264,635)	\$	187,848	\$	181,183	\$	685,612	\$	(45,163) \$		37,932		397,463	\$	122,653	\$	253,001
	Ψ	(422,431)	Ψ	(204,000)	Ψ	107,040	Ψ	101,103	Ψ	000,012	Ψ	(-10,100) \$		51,332	Ψ	337,403	Ψ	122,000	Ψ	200,001

CENTRAL JERSEY COLLEGE PREP CHARTER SCHOOL Fund Balances - Governmental Funds Last Ten Fiscal Years (modified accrual basis of accounting) Unaudited

						I	Fiscal Year E	nding	g June 30,				
	2016	 2015	_	2014	 2013	_	2012		2011	 2010	 2009	 2008	 2007
General Fund Restricted Unassigned	\$ 487 1,129,623	\$ 6,516 1,275,389	\$	- 1,500,168	\$ 21,924 1,280,002	\$	15,881 1,080,532	\$	34 407,963	\$ - 453,648	\$ - 405,104	\$ 5,132 370,522	\$ - 251,110
Total General Fund	\$ 1,130,110	\$ 1,281,905	\$	1,500,168	\$ 1,301,926	\$	1,096,413	\$	407,997	\$ 453,648	\$ 405,104	\$ 375,654	\$ 251,110
All Other Governmental Funds Restricted Unassigned: Special Revenue Fund	\$ -	\$ -	\$	-	\$ -	\$	-	\$	-	\$ -	\$ -	\$ -	\$ -
Total All Other Governmental Funds	\$ -	\$ -	\$	-	\$ -	\$	-	\$	-	\$ -	\$ -	\$ -	\$ -

Source: Comprehensive Annual Financial Report

J-3

CENTRAL JERSEY COLLEGE PREP CHARTER SCHOOL Changes in Fund Balances - Governmental Funds Last Ten Fiscal Years (modified accrual basis of accounting) Unaudited

Fiscal Year Ending June 30,	2016	2015	2014	2013	2012	2011	2010	2009	2008	2007
Revenues:										
Local Sources:										
Local Tax Levy	\$ 3,712,643	\$ 2,657,105	\$ 2,464,865	\$ 2,214,337	\$ 2,031,345	\$ 1,651,016	\$ 1,584,079	\$ 1,596,248	\$ 1,326,278	\$ 925,472
Interest In Investments	-	-	1	6	-	8	368	-	-	-
Miscellaneous	39,625	26,136	3,829	14,586	1,652	6,418	15,965	8,076	13,859	70,350
State Sources	2,169,098	1,941,079	1,952,417	2,111,538	2,446,623	2,174,554	2,375,096	2,051,441	1,292,674	817,972
Federal Sources	357,117	273,160	117,989	125,342	180,848	138,039	253,363	246,128	385,512	346,881
Total Revenues	6,278,483	4,897,480	4,539,101	4,465,809	4,660,468	3,970,035	4,228,871	3,901,893	3,034,714	2,180,372
Expenditures:										
Instruction	2,762,578	2,184,859	1,956,757	1,913,104	1,750,001	1,847,777	1,853,406	1,553,992	1,206,091	822,504
Administration	1,729,285	1,310,078	1,169,486	1,194,634	1,026,478	1,133,017	1,197,618	896,964	851,138	465,055
Support Services	1,798,610	1,481,812	1,214,616	1,168,479	1,195,573	1,034,892	1,129,303	1,045,587	845,945	625,858
Capital Outlay	139,804	138,994	-	6,003	-	-	-	375,900	6,996	15,845
Total Expenditures	6,430,277	5,115,743	4,340,859	4,282,220	3,972,052	4,015,686	4,180,327	3,872,443	2,910,170	1,929,262
Net Change in Fund Balance	\$ (151,794)	\$ (218,263)	\$ 198,242	\$ 183,589	\$ 688,416	\$ (45,651)	\$ 48,544	\$ 29,450	\$ 124,544	\$ 251,110

Source: Comprehensive Annual Financial Report

General Fund - Other Local Revenue by Source Last Ten Fiscal Years (modified accrual basis of accounting) Unaudited

Fiscal Year Ending June 30,	Do	nations	 Prior Year Refunds	 cellaneous Revenue	 Annual Total
2016	\$	-	\$ -	\$ 39,625	\$ 39,625
2015		-	-	26,136	\$ 26,136
2014		-	1,186	2,643	\$ 3,829
2013		-	-	10,836	\$ 10,836
2012		-	1,491	161	\$ 1,652
2011		5,300	-	1,118	\$ 6,418
2010		-	(460.00)	1,865	\$ 1,405
2009		0	460	6,608	\$ 7,068
2008		(450)	1,468	(13,409)	\$ (12,391)
2007		450	-	13,409	13,859

Source: Charter School records

OPERATING INFORMATION

		CENTRAL , Full-Time E	CENTRAL JERSEY COLLEGE PREP CHARTER SCHOOL Full-Time Equivalent Charter School Employees by Function Last Ten Fiscal Years	Y COLLEGE PREP CHART int Charter School Employee Last Ten Fiscal Years	ER SCHOOL s by Function					
Function	2016	2015	2014	2013	2012	2011	2010	2009	2008	2007
Instruction	41	38	37	36	37	34	29	29	23	15
Administrative	4	ю	£	ю	ε	5	4	9	Ð	N
Support Services	17	11	11	11	10	10	12	10	ω	ŋ
Food Service										-
Total	62	52	51	50	50	49	45	45	36	23
Source: Charter School Personal Records										

Charter School Personal Records Þ

Source: Charter School's Records

CENTRAL JERSEY COLLEGE PREP CHARTER SCHOOL Operating Statistics Last Nine Fiscal Years
--

Percent	Change in Student Average Daily Attendance Enrollment Percentage	1	2.27% 98.38%							
	Daily (Attendance Av (ADA) ^c F		304	298	303	303	270	247	202	160
Average	Daily Enrollment (ADE) ^c	420	309	302	309	309	276	252	206	164
io	High School	8:1	8:1	8:1	8:1	8:1	10:1	9:1	9:1	11:1
Pupil/Teacher Ratio	Middle School	8:1	8:1	8:1	8:1	8:1	10:1	9:1	9:1	11:1
Pupil	Elementarv	18:1	18:1	N/A						
	Teaching Staff ^b	41	38	37	36	37	29	29	23	15
	Percentage Change	-7.30%	15.18%	3.86%	7.66%	-11.65%	-12.29%	-2.27%	-4.12%	0.00
	Cost Per Pupil	15,347	16,556	14,374	13,839	12,855	14,550	16,589	16,974	17,702
	Operating Expenditures ^a	6,430,277	5,115,743	4,340,859	4,276,217	3,972,052	4,015,686	4,180,327	3,496,543	2,903,174
	Enrollment		309	302	309	309	276	252	206	164
	Fiscal Year	2016	2015	2014	2013	2012	2011	2010	2009	2008

Sources: Charter School records

Note: Enrollment based on annual final Charter School count.

- a Operating expenditures equal total expenditures less debt service and capital outlay.
 b Teaching staff includes only full-time equivalents of certified staff.
 c Average daily enrollment and average daily attendance are obtained from School Register Summary (SRS).

CENTRAL JERSEY COLLEGE PREP CHARTER SCHOOL	School Building Information	Last Eight Fiscal Years
--	-----------------------------	-------------------------

	2016	2015	2014	2013	2012	2011	2010	2009
Charter School Building Middle & High School								
Square Feet	55,000	45,000	45,000	45,000	45,000	45,000	45,000	45,000
Capacity (students)	432	336	336	336	336	336	288	240
Enrollment	419	309	302	309	309	276	252	206
Number of Schoole of June 20, 2016								

Number of Schools at June 30, 2016 Elementary = 1 Middle School = 1 High School = 1

CENTRAL JERSEY COLLEGE PREP CHARTER SCHOOL

Insurance Schedule June 30, 2016

COVERAGE	LIMITS	DEDUCTIBLES
NJSBAIG - P944AF Commercial Property Coverage		
Property Blanket Building & Contents Electronic Data Processing	\$400,000,000 \$200,000	1,000 1,000
Environmental/Pollution (occurrence) Pool Aggregate	\$1,000,000 occ. \$11,000,000	25,000
Equipment Breakdown	\$100,000,000	1,000
General Liability Coverage		
Bodily Injury & Property Damage Occurrence Limit Products and Completed Operations Sexual Abuse Personal Injury Medical Expense per Accident (Excluding Students) Medical Expense per Person Employee Benefit Liabiliity (Aggregate) Terrorism	\$6,000,000 \$6,000,000 \$6,000,000 \$6,000,000 \$10,000 \$6,000,000 \$1,000,000	1,000
Automotive Coverage		
Liability Physical Damage	\$6,000,000	1,000
Crime Coverage		
Public Employee Dishonesty Theft, Disappearance & Destruction - Inside & Out Theft, Disappearance & Destruction - Money Orders	\$250,000 \$25,000 \$25,000	1,000 500 500
Forgery or Alteration Computer Fraud	\$250,000 \$250,000	1,000 1,000
<u>School Business Administrator/Board Secretary</u> - Atilla Sabahoglu	\$150,000	1,000
Treasurer	\$160,000	1,000
<u>Workers' Compensation</u> Each Accident (Bodily Injury) Each Employee (Bodily Injury by Disease) Aggregate (Bodily Injury by Disease)	\$2,000,000 \$2,000,000 \$2,000,000	
<u>Board of Education - School Leaders Errors & Omissions</u> Coverage A Coverage B Each Policy Period Coverage B Each Claim	\$1,000,000 \$150,000 \$50,000	10,000 10,000
PREMIUMS: PKG - \$16,410.85		

PKG - \$16,410.85 WC - \$25,303.33 E&O - \$8,869.94 Student Accident - \$4,210

CENTRAL JERSEY COLLEGE PREP CHARTER SCHOOL	Charter School Performance Framework Financial Indicators	Fiscal Ratios	Last Three Fiscal Years
CENTRAL JER	Charter School		


			0000	
	2014	G1.0Z	2016	
	Audit	Audit	Audit	Source
Cash	\$ 1,494,269	\$ 1,319,965	\$ 827,649	Audit: Exhibit A-1
Current Assets (includes CASH)	388,795	278,708	1,313,464	Audit: Exhibit A-1
Total Assets	2,146,194	2,112,680	1,812,633	Audit: Exhibit A-1
Current Liabilities	327,329	297,230	188,875	Audit: Exhibit A-1
Total Liabilities	327,329	401,971	669,752	Audit: Exhibit A-1
Net Assets	1,818,865	(46,179)	(468,631)	Audit: Exhibit A-1
Total Revenue	4,724,559	5,071,594	6,475,084	Audit: Exhibit A-2
Total Expenses	4,541,871	5,468,991	6,897,535	Audit: Exhibit A-2
Change in Net Assets	182,688	(397,397)	(422,451)	Audit: Exhibit A-2
Depreciation Expense	18,795	18,795	18,795	Financial Statements/Audit Workpapers
Interest Expense	•	•		Financial Statements/Audit Workpapers
Principal Payments	•			Financial Statements/Audit Workpapers
Interest Payments	•			Financial Statements/Audit Workpapers
Final Average Daily Enrollment	309	302	413	DOE Enrollment Reports
March 30th Budgeted Enrollment	301	306	328	Charter School Budget

					Changes
)
RATI	FIOS ANALYSIS	s			
2013	2014	2015	3 YR CUM	Source:	Target
1.19	0.94	6.95		Current Assets/Current Liabilities	> 1.1
120.08	88.09	43.80		Cash/(Total Expenses/365)	30-60
103%	%66	126%		Average Daily Enrollment/Budgeted Enrollment	>95%
N/A	N/A	N/A		Audit	not in default
4%	-8%	-7%	-4%	Change in Net Assets/Total Revenue	positive
0.15	0.19	0.37		Total Liabilities/Total Assets	<.9
239,908	(174,304)	(492,316)	(426,712)	Net change in cash flow from prior years	3 yr cum positive
Debt Service Coverage Ratio	A/A	N/A		(Change in Net Assets+Depreciation+Interest Expense)/(Principal & Interest Payments)	>1.10
	23: N/A	239,908 (17 N/A N/A N/A	239,908 (174,304) N/A N/A N/A N/A N/A N/A	239,908 (174,304) (492,316) (239,008 N/A N/A N/A N/A N/A N/A	239,908 (174,304) (492,316) (426,712) N/A N/A NA NA

Is school in default of Ioan covenant(s) and/or is deliquent with debt service payments? Yes or No 2016 = 2016 Cash - 2015 Cash; 2015 = 2015 Cash - 2014 Cash : 2014 = 2014 Cash - 2013 Cash * *

Refer questions to

charterfinance@doe.state.nj.us



BARRE & COMPANY CERTIFIED PUBLIC ACCOUNTANTS & CONSULTANTS

2204 Morris Avenue, Suite 206 Union, New Jersey 07083 (908) 686-3484 FAX – (908) 686-6055

> K-1 Page 1

INDEPENDENT AUDITOR'S REPORT ON INTERNAL CONTROL OVER FINANCIAL REPORTING AND ON COMPLIANCE AND OTHER MATTERS BASED ON AN AUDIT OF FINANCIAL STATEMENTS PERFORMED IN ACCORDANCE WITH "GOVERNMENT AUDITING STANDARDS"

Honorable President and Members of the Board of Trustees Central Jersey College Prep Charter School County of Somerset Somerset, New Jersey

We have audited, in accordance with the auditing standards generally accepted in the United States of America; the standards applicable to financial audits contained in *Government Auditing Standards* issued by the Comptroller General of the United States; and in compliance with audit requirements as prescribed by the Office of School Finance, Department of Education, State of New Jersey, the financial statements of the governmental activities, the business-type activities, each major fund, and the aggregate remaining fund information of Central Jersey College Prep Charter School (Charter School), in the County of Somerset, State of New Jersey, as of and for the fiscal year ended June 30, 2016, and the related notes to the financial statements, as listed in the table of contents, and have issued our report thereon dated November 18, 2016.

Internal Control over Financial Reporting

In planning and performing our audit of the financial statements, we considered the Charter School's internal control over financial reporting (internal control) to determine the audit procedures that are appropriate in the circumstances for the purpose of expressing our opinions on the financial statements, but not for the purpose of expressing an opinion on the effectiveness of the Charter School's internal control. Accordingly, we do not express an opinion on the effectiveness of the Charter School's internal control over financial reporting.

A *deficiency in internal control* exists when the design or operation of a control does not allow management or employees, in the normal course of performing their assigned functions, to prevent, or detect and correct, misstatements on a timely basis. A *material weakness* is a deficiency, or a combination of deficiencies, in internal control, such that there is reasonable possibility that a material misstatement of the entity's financial statements will not be prevented, or detected and corrected on a timely basis. A *significant deficiency* is a deficiency, or a combination of deficiencies, in internal control that is less severe than a material weakness, yet important enough to merit attention by those charged with governance.

Our consideration of internal control was for the limited purpose described in the first paragraph of this section and was not designed to identify all deficiencies in internal control that might be material weakness or significant deficiencies. Given these limitations, during our audit we did not identify any deficiencies in internal control that we consider to be material weakness. However, material weakness may exist that have not been identified.

Compliance and Other Matters

As part of obtaining reasonable assurance about whether the Charter School's financial statements are free from material misstatement, we performed tests of its compliance with certain provisions of laws, regulations, contracts, and grant agreements, noncompliance with which could have a direct and material effect on the determination of financial statement amounts. However, providing an opinion on compliance with those provisions was not an objective of our audit, and accordingly, we do not express such an opinion. The results of our tests disclosed no instances of noncompliance or other matter that are required to be reported under *Government Auditing Standards* and audit requirements as prescribed by the Office of School Finance, Department of Education, State of New Jersey.

We also noted other matters that we reported to the Board of Trustees of the Central Jersey College Prep Charter School in a separate report entitled, Auditor's Management Report on Administrative Findings dated November 18, 2016.

Purpose of This Report

The purpose of this report is solely to describe the scope of our testing of internal control and compliance and the results of that testing, and not to provide an opinion on the effectiveness of the entity's internal control or on compliance. This report is an integral part of an audit performed in accordance with <u>Government Auditing Standards</u> and the Office of School Finance, Department of Education, State of New Jersey in considering the entity's internal control and compliance. Accordingly, this communication is not suitable for any other purpose.

ane & C

BARRE & COMPANY ⁴ Certified Public Accountants Public School Accountants

Richard M. Barre Public School Accountant PSA Number CS-01181

November 18, 2016

BARRE & COMPANY CERTIFIED PUBLIC ACCOUNTANTS & CONSULTANTS

2204 Morris Avenue, Suite 206 Union, New Jersey 07083 (908) 686-3484 FAX – (908) 686-6055

> K-2 Page 1

INDEPENDENT AUDITOR'S REPORT ON COMPLIANCE FOR EACH STATE PROGRAM; REPORT ON INTERNAL CONTROL OVER COMPLIANCE; AND REPORT ON THE SCHEDULE OF EXPENDITURES OF STATE FINANCIAL ASSISTANCE REQUIRED BY NEW JERSEY OMB 15-08

Honorable President and Members of the Board of Trustees Central Jersey College Prep Charter School County of Somerset Somerset, New Jersey

Report on Compliance for Each Major Federal and State Program

We have audited the Central Jersey College Prep Charter School's compliance with the types of compliance requirements described in the New Jersey Compliance Manual "State Grant Compliance Supplement" that could have a direct and material effect on each of its state programs for the fiscal year ended June 30, 2016. The Central Jersey College Prep Charter School's major federal and state programs are identified in the Summary of Auditor's Results Section of the accompanying schedule of findings and questioned costs.

Management's Responsibility

The Charter School's management is responsible for compliance with the requirements of laws, regulations, contracts, and grants applicable to its state programs.

Auditor's Responsibility

Our responsibility is to express an opinion on compliance for each of the Charter School's major state programs based on our audit of the types of compliance requirements referred to above. We conducted our audit of compliance in accordance with auditing standards generally accepted in the United States of America; the standards applicable to financial audits contained in *Government Auditing Standards*, issued by the Comptroller General of the United States; the audit requirements of Title 2 U.S. Code of Federal Regulations Part 200, *Uniform Administrative Requirements, Cost Principles, and Audit Requirements for Federal Awards* ("Uniform Guidance") and New Jersey OMB's Circular 15-08, *Single Audit Policy for Recipients of Federal Grants, State Grants and State Aid.* Those standards, the Uniform Guidance and New Jersey's OMB Circular 15-08 require that we plan and perform the audit to obtain reasonable assurance about whether noncompliance with the types of compliance requirements referred to above that could have a direct and material effect on a major state program occurred. An audit includes examining, on a test basis, evidence about the Charter School's compliance with those requirements and performing such other procedures as we considered necessary in the circumstances.

We believe that our audit provides a reasonable basis for our opinion on compliance for each major state program. However, our audit does not provide a legal determination of the Charter School's compliance.

Opinion on Each Major State Program

In our opinion, the Central Jersey College Prep Charter School, in the County of Somerset, State of New Jersey, complied, in all material respects, with the types of compliance requirements referred to above that could have a direct and material effect on each of its major state programs for the year ended June 30, 2016.

Report on Internal Control over Compliance

Management of Central Jersey College Prep Charter School is responsible for establishing and maintaining effective internal control over compliance with the types of compliance requirements referred to above. In planning and performing our audit of compliance, we considered the Charter School's internal control over compliance with the types of requirements that could have a direct and material effect on each major state program to determine the auditing procedures that are appropriate in the circumstances for the purpose of expressing an opinion on compliance for each major state program and to test and report on internal control over compliance in accordance with Uniform Compliance and NJOMB 15-08, but not for the purpose of expressing an opinion on the effectiveness of internal control over compliance. Accordingly, we do not express an opinion on the effectiveness of the Charter School's internal control over compliance.

A deficiency in internal control over compliance exists when the design or operation of a control over compliance does not allow management or employees, in the normal course of performing their assigned functions, to prevent, or detect and correct, noncompliance with a type of compliance requirement of a federal or state program on a timely basis. A material weakness in internal control over compliance is a deficiency, or combination of deficiencies, in internal control over compliance requirement of a federal or state program will not be prevented, or detected and corrected, on a timely basis. A significant deficiency in internal control over compliance with a type of deficiencies, in internal control over compliance requirement of a federal or state program will not be prevented, or detected and corrected, on a timely basis. A significant deficiency in internal control over compliance with a type of compliance requirement of a state program that is less severe than a material weakness in internal control over compliance, yet important enough to merit attention by those charged with governance.

Our consideration of internal control over compliance was for the limited purpose described in the first paragraph of this section and was not designed to identify all deficiencies in internal control over compliance that might be material weaknesses or significant deficiencies. We did not identify any deficiencies in internal control over compliance that we consider to be material weaknesses. However, material weaknesses may exist that have not been identified.

Report on Schedule of Expenditures of State Financial Assistance Required by NJOMB 15-08

We have audited the financial statements of the governmental activities, the business-type activities, each major fund, and the aggregate remaining fund information of The Central Jersey College Preparatory Charter School, as of and for the fiscal year ended June 30, 2016, and the related notes to the financial statements, which collectively comprise the Charter School's basic financial statements. We issued our report thereon dated November 18, 2016, which contained unmodified opinions on those financial statements. Our audit was conducted for the purpose of forming opinions on the financial statements that collectively comprise the basic financial statements. The accompanying schedule of expenditures of state financial assistance as required by New Jersey OMB 15-08 are presented for purposes of additional analysis and are not a required part of the basic financial statements. Such information is the responsibility of management and was derived from and relates directly to the underlying accounting and other records used to prepare basic financial statements. The information has been subjected to the auditing procedures applied in the audit of the financial statements and certain additional procedures, including comparing and reconciling such information directly to the underlying accounting and other records used to prepare the basic financial statements or to the basic financial statements themselves, and other additional procedures in accordance with auditing standards generally accepted in the United States of America. In our opinion, the schedule of expenditures and schedule of expenditures of state financial assistance are fairly stated in all material aspects in relation to the basic financial statements.

Purpose of This Report

The purpose of this report on internal control over compliance is solely to describe the scope of our testing of internal control over compliance and the results that the testing based on the requirements of the Uniform Guidance and NJOMB 15-08. Accordingly, this report is not suitable for any other purpose.

Barrer & Company

BARRE & COMPANY ⁴ Certified Public Accountants Public School Accountants

Richard M. Barre Public School Accountant PSA Number CS-01181

November 18, 2016

						Control School of Expenditures of Federal Awards Schedule of Expenditures of Federal Awards For the Fiscal Year Ended June 30, 2016	tule of Expenditu the Fiscal Year E	Schedule of Expenditures of Federal Awards For the Fiscal Year Ended June 30, 2016	ards 16									
Federal Grantor/Pass-through Grantor/ Program Title	Federal CFDA Number	Federal FAIN Number	Grant or State Project Number	Program or Award Amount	Gra From	Grant Period om To	Balance at June 30, 2015		Carryover/ (Walkover) Amount	Cash Received		Budgetary Expenditures	Adjustments	Repayment Of Prior Years' Balances		Balan Accounts Receivable	Balance at June 30, 2016 Deferred Revenue	2016 Due to Grantor
U.S. Department of Education Passed-through State Department of Education Special Revenue Fund. No Child Let Bachind Childer																		
Title I Part A Title I Exemplary	84.010A 84.365A 84.367A	S010A150030 S365A150030 S367A150030	NCLB - 6018 - 16 NCLB - 6018 - 16 NCLB - 6018 - 16	\$ 73,839 50,000 417	89 7///5 00 7///5 17 7///5	5 6/30/16 5 6/30/16 5 6/30/16	\$	69 '		φ	73,839 \$ 50,000 417	(73,839) \$ (50,000) (417)		\$	\$	6 9 1		÷
Title II Part A Carryover Charter Expansion Competitive Grant	84.367A 84.282A	S367A150030 U282A120015	NCLB - 6018 - 15 16E00075	734 150,000				(734)		13	734 130,090	(150,000)				(19,910)		
IIS Competitive IIS Competitive Total No Child Left Behind Cluster	XXXXXX		NCLB - 6018 - 16 NCLB - 6018 - 15	9,466 136,692	36 7/1/15 32 7/1/14	5 6/30/16 4 6/30/15		(1) (735)		26	9,466 1 264,547	(9,466) (283,722)				(19,910)		
I.D.E.A. Part B Basic Total Individuals with Disabilities Cluster	84.027	H027A150100	IDEA - 6018 - 16	73,395	95 7/1/15	5 6/30/16				99	34,950 34,950	(73,395) (73,395)				(38,445) (38,445)		
Total Special Revenue Fund								(735)		26	299,497	(357,117)				(58,355)		ļ
U.S. Department of Agriculture Passed-through State Department of Agriculture Energines Fund: School Breakfast Program School Breakfast Program National School Lunch Program National School Lunch Program	10.553 10.553 10.555 10.555	16161NJ304N1099 16161NJ304N1099 16161NJ304N1099 16161NJ304N1099	NA NAA NAA	24,119 23,597 59,001 59,695	9 7///15 37 7///16 31 7///15 31 7///15	5 6/30/16 5 6/30/16 5 6/30/16 4 6/30/15		(1,571) (3,573)		(4 4)	22,058 1,571 3,573 3,573	(24,119) (59,001)				(2,061) (4,000)		
Total Enterprise Fund								(5,144)		3	82,203	(83,120)				(6,061)		
Suh-Total Federal Financial Awards							\$	(5,879) \$		\$	381.700 \$	(440.237) \$		\$	ۍ ب	(64.416) \$		69

K-3 Schedule A

						Sched	lule of Expenditu For the Fiscal '	Schedule of Expenditures of State Financial Assistance For the Fiscal Year Ended June 30, 2016	ancial Assistanc 9 30, 2016	8									
						Balance at June 30, 2015	0, 2015							Balance at June 30, 2016	le 30, 2016			MEMO	
	Grant or	Program or	Ċ	Desired Press	Rev e	Deferred Revenue	4	Carryover		Cook	Destruction	Adjustments/ Repayment	(Access)	Deferred Revenue/		4	Distortor		Cumulative
State Grantor/Program Title	Number	Amount	From G	ant Period	Recei	(Accounts Receivable)	Grantor	Amount		Received	Expenditures	or Prior rears Balance	(Accounts Receivable)			Grantor	Budgetary Receivable		rotal Expenditures
State Department of Education General Fund: State Aud-Public Cluster Equation And Special Education Categorical Aid Special Education Categorical Aid Security Aid Total State Aud-Dublic Cluster	16-495-034-5120-078 16-495-034-5120-089 16-495-034-5120-084	\$ 1,265,474 112,686 63,023	4 7/1/15 6 7/1/15 3 7/1/15	6/30/16 6/30/16 6/30/16	s	ه ب		ŝ	\$,	1,265,474 \$ 112,686 63,023 1,441,183	(1,265,474) \$ (112,686) (63,023) (1,441,183)		s	so	ی ب		\$	\$	1,265,474 112,686 63,023 1,441,183
Norpublic Aid On-Behalt JPAF Pension Contributions Reimbursed TPAF - Social Security Reimbursed TPAF - Social Security	16-100-034-5068-042 16-495-034-5095-006 16-495-034-5095-002 15-495-034-5095-002	291,367 260,377 176,171 133,618	7 7/1/15 7 7/1/15 1 7/1/15 8 7/1/14	6/30/16 6/30/16 6/30/16 6/30/15		(6,748)				291,367 260,377 167,537 6,748	(291,367) (260,377) (176,171)		3)	(8,634)				8,634	291,367 260,377 176,171
Total General Fund						(6,748)				2,167,212	(2,169,098)		8)	(8,634)			8	8,634	2,169,098
State Department of Agriculture Enterprise Fund: National School Lunch Program (State Share) National School Lunch Program (State Share)	16-100-010-3350-023 15-100-010-3350-023	1,708 1,722	8 7/1/15 2 7/1/14	6/30/16 6/30/15		(97)				1,597 97	(1,708)			(111)				Ē	1,708
Total Enterprise Fund						(97)				1,694	(1,708)			(111)				111	1,708
Total State Financial Assistance					s	(6,845) \$	•	s	s	2,168,906 \$	(2,170,806)		s (8	(8,745) \$	s		s	8,745 \$	2,170,806
State Financial Assistance Not Subject to Majo Program Determination: Canegal Fund: On-Behall That Pension Contributions Total State Financial Assistance Subject to Single Audit	16-495-034-5095-006	260,377	7 7/1/15	6/30/16	s	(6,845) \$		s	<i>ه</i>	(260,377)	260 <i>.377</i> (1,910,429) \$		ш v	(8.745) \$	ø ,		s v	8,745 \$	(260,377) 1,910,429

K-4 Schedule B

CENTRAL JERSEY COLLEGE PREP CHARTER SCHOOL

Notes to the Schedules of Expenditures Of Awards and Financial Assistance June 30, 2016

NOTE 1. GENERAL

The accompanying schedules of expenditures of federal awards and state financial assistance include federal and state award activity of the Board of Trustees, Central Jersey College Prep Charter School. The Board of Trustees is defined in Note 1 to the board's basic financial statements. All federal and state awards received directly from federal and state agencies, as well as federal awards and state financial assistance passed through other government agencies is included on the schedule of expenditures of federal awards and state financial assistance.

NOTE 2. BASIS OF ACCOUNTING

The accompanying schedules of expenditures of awards and financial assistance are presented on the budgetary basis of accounting with the exception of programs recorded in the food service fund, which are presented using the accrual basis of accounting. These bases of accounting are described in Note 1 to the board's basic financial statements. The information in this schedule is presented in accordance with the requirements of 2 CFR 200, *Uniform Administrative Requirements, Cost Principles, and Audit Requirements for Federal Awards.* Therefore, some amounts presented in this schedule may differ from amounts presented in, or used in the presentation of, the basic financial statements.

NOTE 3. RELATIONSHIP TO BASIC FINANCIAL STATEMENTS

The basic financial statements present the general fund and special revenue fund on a GAAP basis. Budgetary comparison statements or schedules (RSI) are presented for the general fund and special revenue fund to demonstrate finance-related legal compliance in which certain revenue is permitted by law or grant agreement to be recognized in the audit year, whereas for GAAP reporting, revenue is not recognized until the subsequent year or when expenditures have been made.

The general fund is presented in the accompanying schedules on the modified accrual basis with the exception of the revenue recognition of the one or more deferred June state aid payments in the current budget year, which is mandated pursuant to *N.J.S.A.* 18A:22-44.2. For GAAP purposes payments are not recognized until the subsequent budget year due to the state deferral and recording of the one or more June state aid payments in the subsequent year. The special revenue fund is presented in the accompanying schedules on the grant accounting budgetary basis which recognizes encumbrances as expenditures and also recognizes the related revenues, whereas the GAAP basis does not. The special revenue fund also recognizes the one or more June state aid payment in the current budget year, consistent with *N.J.S.A.* 18A:22-4.2.

CENTRAL JERSEY COLLEGE PREP CHARTER SCHOOL

Notes to the Schedules of Expenditures Of Awards and Financial Assistance June 30, 2016

NOTE 3. RELATIONSHIP TO BASIC FINANCIAL STATEMENTS (CONTINUED)

The net adjustment to reconcile from the budgetary basis to the GAAP basis is none for the general fund and none for the special revenue fund. See Notes to the Required Supplementary Information for a reconciliation of the budgetary basis to the modified accrual basis of accounting for the general and special revenue funds. Awards and financial assistance revenues are reported in the board's basic financial statements on a GAAP basis as presented below:

	Fede	eral	State		Total	
General Fund	\$	-	\$ 2,169,0	98	\$ 2,169,098	
Special Revenue Fund	357	,117	-		357,117	
Food Service Fund	83	,120	1,7	61	84,881	
Total Awards & Financial Assistance	\$ 440	,237	\$ 2,170,8	59	\$ 2,611,096	

NOTE 4. RELATIONSHIP TO FEDERAL AND STATE FINANCIAL REPORTS

Amounts reported in the accompanying schedules agree with the amounts reported in the related federal and state financial reports.

NOTE 5. FEDERAL AND STATE LOAN OUTSTANDING

Central Jersey College Prep Charter School has no loan balances outstanding at June 30, 2016.

NOTE 6. OTHER

Revenues and expenditures reported under the Food Distribution Program represent current year value received and current year distributions respectively. The amount reported as TPAF Pension Contributions represents the amount paid by the state on behalf of the Charter School for the year ended June 30, 2016. TPAF Social Security Contributions represents the amount reimbursed by the state for the employer's share of social security contributions for TPAF members for the year ended June 30, 2016.

NOTE 7. ON-BEHALF PROGRAMS NOT SUBJECT TO STATE SINGLE AUDIT

On-behalf State Programs for TPAF Pension and Post-Retirement Medical Benefits Contributions payments are not subject to a State single audit and, therefore, are excluded from major program determination. The Schedule of State Financial Assistance provides a reconciliation of State financial assistance reported in the Charter School's basic financial statements and the amount subject to State single audit and major program determination.

K-5 Page 3 of 3

CENTRAL JERSEY COLLEGE PREP CHARTER SCHOOL

Notes to the Schedules of Expenditures Of Awards and Financial Assistance June 30, 2016

NOTE 8. SCHOOLWIDE PROGRAM FUNDS

Schoolwide programs are not separate federal programs as defined in 2 CFR 200, *Uniform Administrative Requirements, Cost Principles, and Audit Requirements for Federal Awards*; amounts used in schoolwide programs are included in the total expenditures of the program contributing the funds in the Schedule of Expenditures of Federal Awards. The following funds by program are included in schoolwide programs in the charter school.

Program	Total	2015
Title I, Part A: Grants to Local Education Agencies	\$ 123,839	\$ 85,302
Total	\$ 124,256	\$ 86,036

K-6 Page 1

CENTRAL JERSEY COLLEGE PREP CHARTER SCHOOL

Schedule of Findings and Questioned Costs For the Fiscal Year Ended June 30, 2016

Section I – Summary of Auditor's Re	esults	
Financial Statements		
Type of auditors' report issued on financial statements		Unmodified
Internal control over financial reporting:		
1) Material weakness(es) identified?	Yes	<u>X</u> No
2) Significant deficiencies identified that are not considered to be material weaknesses?	Yes	None _X Reported
Noncompliance material to basic financial statements noted?	Yes	<u>X</u> No
State Awards		
Dollar threshold used to distinguish between Type A and Type B programs:		\$750,000
Auditee qualified as low-risk auditee?	<u>X</u> Yes	No
Internal control over major programs:		
1) Material weakness(es) identified?	Yes	<u>X</u> No
2) Significant deficiencies identified that are not considered to be material weaknesses?	Yes	None <u>X</u> Reported
Type of auditors' report issued on compliance for major programs		<u>Unmodified</u>
Any audit findings disclosed that are required to be reported in accordance with NJOMB Circular Letter 15-08 as applicable?	Yes	<u>X</u> No
Identification of major state programs:		
GMIS Number(s) Name	e of State Progra	am or Cluster
Total	State Aid – Publi	c Cluster
16-495-034-5120-078		
16-495-034-5120-084		
16-495-034-5120-089		

K-6 Page 2

CENTRAL JERSEY COLLEGE PREP CHARTER SCHOOL

Schedule of Findings and Questioned Costs For the Fiscal Year Ended June 30, 2016

Section II – Financial Statement Findings

This section identifies the significant deficiencies, material weaknesses and instances of noncompliance related to the basic financial statements that are required to be reported in accordance with *Government Auditing Standards* and with audit requirements prescribed by the Division of Administration and Finance, Department of Education, State of New Jersey.

No Current Year Findings

Section III – Federal Awards and State Financial Assistance Findings and Questioned Costs

This section identifies audit findings required to be reported by 2 CFR 200 section .516 of the *Uniform Administrative Requirements, Cost Principles, and Audit Requirements for Federal Awards*, and NJOMB Circular Letter 15-08, as applicable.

No Current Year Findings

CENTRAL JERSEY COLLEGE PREP CHARTER SCHOOL

Summary Schedule of Prior Year Audit Findings And Questioned Costs as Prepared by Management For the Fiscal Year Ended June 30, 2016

STATUS OF PRIOR YEAR FINDINGS

This section identifies the status of prior-year findings related to the basic financial statements and federal and state awards that are required to be reported in accordance with Chapter 6.12 of *Government Auditing Standards*, USOMB *Uniform Administrative Requirements, Cost Principles, and Audit Requirements for Federal Awards*. (511 (a)(b)) and NJOMB's Circular 04-04 and/or 15-08, as applicable.

No Prior Year Findings